

**2019** LINEUP



RANGER XP° 1000 EPS

RANGER CREW° XP 1000 EPS





RANGER CREW XP 900 EPS







RANGER® 570 EPS

RANGER CREW® 570-4 EPS





RANGER® 500







For 20-years, RANGER® has set the standard through industry-leading innovation, unmatched capability, and unrelenting toughness, making it the number one utility side-by-side for 10-years running.

# 2019 POLARIS® RANGER **ACCESSORIES**

POLARIS	ENGINEER	ED™ ACCES!	SORIES

(P 1000 CAB SYSTEMS	
- ROOFS	14
- GLASS WINDSHIELDS & REAR PANELS	16
- POLY WINDSHIELDS & REAR PANELS	18
- DOORS	20
- CAB COMFORT	51
- DEE-BOAD CDADE ALIDTO CVCTEMC	25

AF 300 OAD 3 I 3 I EIVIS	
- ROOFS	Ξ
- GLASS WINDSHIELDS & REAR PANELS	Ξ
- POLY WINDSHIELDS & REAR PANELS	L
- DOORS	L

CAB CUMPURI	44
70 FULL-SIZE & CREW	
AR COMPONENTS & DEOTECTION	46

STORAGE	48
RUSHGUARDS & PROTECTION	56

COMMON ACCESSOR
WINCHES
GLACIER® PLOW SYSTEMS

ACIER® PLOW SYSTEMS	58
GID° & PRO ARMOR° LIGHTING	64
O ARMOR" WHEELS & TIRES	66
LARIS NORTHSTAR® COOLERS	74
NT	78
FISHING	80

# 2-SEAT & CREW

RANGER® 150

ROOFS	84
VINDSHIELDS & REAR PANELS	86
CAB COMFORT	90
BUMPERS & GUARDS	91
STORAGE	92

#### PARTS & GARAGE

OIL & LUBRICANTS	94
MAINTENANCE	96
SERVICE PARTS	100
POLARIS POWER®	102
GARAGE & TRAILERING	106

#### **APPAREL & HELMETS**

RIDING GEAR	TOR
CASUALWEAR	110

# P&LARIS®

ENGINEERED

# STANDARDS HIGH

TESTED

BY THE TIME YOU GET THIS GEAR, PROTOTYPES HAVE GONE THROUGH HELL IN OUR LAB AND BEEN EXTENSIVELY TESTED IN THE FIELD. YOU RIDE WITH 100% CONFIDENCE.



**BACKED BY A** 



WARRANTY

# TRUSTED

WE'VE EARNED RIDERS' TRUST OVER DECADES AND WE STAND BEHIND OUR WORK. WE STAND BEHTIND OUR WORK.
EVERYTHING WITH OUR NAME
ON IT COMES WITH A ONE-YEAR WARRANTY.



POLARIS® PARTNERS PARTH THE BEST

We choose our partners carefully, selecting only the best in off-road. Every accessory is rigorously

tested and validated at Polaris' standards, to ensure seamless integration and performance.



PRO ARMOR.



# **OUTDOORS**

**ACCESSORIES** P. 76





**ICE FISHING** P. 80



**MB**QUART **OFF-ROAD GRADE AUDIO** P. 28



# DESIGNED

POLARIS OFFERS THE BROADEST LINEUP OF ACCESSORIES AND MOST INNOVATIVE SOLUTIONS IN OFF-ROAD. EACH ONE IS METICULOUSLY CRAFTED TO MATCH YOUR MACHINE.









# ENGINEERED FOR MORE

Leaders never stop pushing for more. An unrelenting pursuit of innovation, performance and unyielding dependability defines *RANGER*° as the Hardest Working. Smoothest Riding.° utility vehicle in the world. Developed and tested along with the 2019 *RANGER* XP° 1000, Polaris Engineered Accessories<sup>™</sup> are designed for seamless integration and simple installation, so riders can leverage the full capabilities of the machine and maximize effeciencies to get more done, year-round.

PRO HEAVY DUTY SERIES

VVI CI-IIES

INTEGRATED WINCH MOUNT & PRE-WIRED

Designated mounting points and pre-wired contactors ensure a perfect fit and the strongest place to attach the Polaris Engineered winch - the most dependable winch for your RANGER. With wiring built right into the vehicle, we made this the easiest RANGER winch ever made to install.



#### INTEGRATED PLOW MOUNT

The attachment points for the best-in-class Glacier® Plow System are integrated right at the factory and feature an innovative drive-up and go installation process.



#### THE TIGHTEST **SEALING CAB**

With the profile channels engineered into the roll cage, body plastics molded to seal and cab accessories designed to keep the elements out, the *RANGER* Pro Shield™ Cab System offers an industry-leading, 3x better dust seal than the competition.

# LOCK & RIDE

#### CARGO BOX VERSATILITY

Lock & Ride® mounting locations allow for limitless customization to let you work the way you want.



#### PLUG & PLAY ELECTRICAL

A revolution in electrical accessory integration, the Polaris Pulse<sup>™</sup> Electrical System allows for a simple plug & play approach for adding power to Polaris Engineered Accessories<sup>™</sup>.

# **ALL-SEASON PROTECTION**





Look for the *RANGER* PRO SHIELD™ Logo for the 4 components to customize your RANGER® with the industry's tightest sealing cab.

#### A FRAME DESIGNED FOR A CAB

All RANGER® cab components fit perfectly to the contours of the RANGER XP® 1000 profile tube cab frame, floor and body panels, allowing for a 360° gasket seal, seamless fit and installation providing unprecedented protection from the elements.



MIL-STD 810G 506.5 RAIN TEST

We set out to develop the best-performing, tightest-

sealing cab on any utility Side x Side. Talk is cheap without proven results. Dust, water, noise - tested to military standards - all proved troublesome for

the competition, but not for RANGER Pro Shield™.

The results speak for themselves.

THE RANGER PRO SHIELD™

CAB SYSTEM DOMINATES THE COMPETITION

MIL-STD 810G 510.5 DUST TEST

// RANGER PRO SHIELD™ VS. THE COMPETITION



DEFENDER





3x MORE

// RANGER PRO SHIELD™ VS. THE COMPETITION





PIONEER®



DEFENDER



WIND TUNNEL TEST

# **BETTER NOISE**

// RANGER PRO SHIELD™ VS. THE COMPETITION





3x MORE

2x MORE NOISE

RANGER PRO SHIELD™ DOORS.

# THE INS 8 OUTS

360° **GASKET SEAL** Complete seal all the way around the door connecting to the machine, sealing out drafts dust & moisture. VENTILATION OPTIONS Choose from Power or Manual Crank to adjust windows. EASY TO CLEAN TPE LINER Soft to the touch, but durable and easy to maintain. AUDIO-READY Integrated mounting points for MBQuart® Speakers BUILT-IN STORAGE Easy to access 100 cubic in. of storage.



Leaders never stop pushing for more. An unrelenting pursuit of innovation, performance and unyielding dependability defines

RANGER® as the Hardest Working. Smoothest Riding.® utility vehicle in the world. These doors are a testament to that - riders can leverage the full capabilities of the machine and maximize efficiencies to get more done, year-round.



can handle the rigors of the off-road.

**AVAILABLE EXCLUSIVELY FOR** RANGER XP® 1000 SEE ALL DOOR OPTIONS ON P. 20

Inner & Outer shells are made from high-quality, injection-molded plastics using a state-of the art process to shield from the elements and more.



# 

# **POLARIS® PRO HD WINCHES + GLACIER® PLOW SYSTEMS**

Right from the factory, your vehicle is built to make essential accessories like winches and plows easy to use day-in and day-out. Mounting brackets are designed into the oversized factory bumper and wiring is routed securely and properly. When it comes to RANGER®, Polaris Engineered Accessories™ make work easier so you can get more done.



### POLARIS® PRO HD FEATURES




Tested **1,200+** pulls at max load, it works when you need it to



**Built to withstand 20° F** temperatures



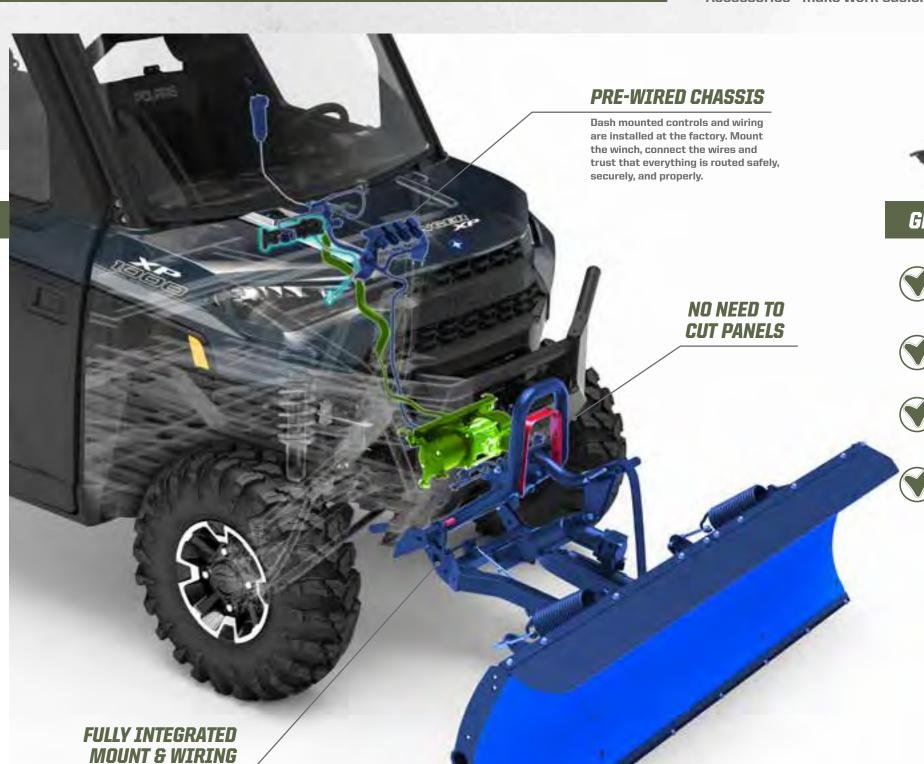
Sealed motor & heavy duty gears **OPERATE FULLY SUBMERGED UNDERWATER** 



RAPID ROPE RECOVERY 5X faster rope retrieval



MILITARY tested & approved







To install the plow, simply lift the mount lock handle and pull forward.



No loss of factory ground clearance when not plowing.



Don't have to crawl under the machine to release the plow blade from the vehicle.



No trimming of vehicle plastic or fascia required to mount plow or winch.







# RANGER XP 1000 MAKE IT YOURS. WORK HARD AND GET IT DONE with Polaris Engineered Accessories™ for your RANGER\*. Start with the ultimate in all-season performance and comfort with the best cab components in the industry. Then add in lighting, wheels, tires, a winch, Glacier® plows



and more. Find everything you need to outfit your trusted partner for the task at hand.



# RANGER XP'1000 BUILD THE RIGHT TOOL FOR THE JOB.

#### **CAB COMFORT WITH THE RANGER PRO SHIELD™ CAB SYSTEM**

□ Roof	Pg 14
□ Windshield	Pg 16
🗌 Rear Panel	Pg 17
□ Doors	Pg 20
🗌 Cab Comfort	Pg 24
☐ Off-Road Grade Audio	Pg 28

#### **MAKE WORK EASIER WITH THE RIGHT TOOLS FOR THE JOB**

□ Polaris <sup>®</sup> Winches	Pg 54
☐ Rigid® & Pro Armor® Lighting	Pg 64
☐ Kolpin® & Polaris® Hunting Ad	ces. Pg 76
☐ Cargo Bed Storage Options	Pg 48
☐ GLACIER® Plow Systems	Pg 58
Pro Armor® Wheels & Tires	Pa 66

#### THE RIGHT STUFF TO MAINTAIN YOUR RANGER®

🗌 Oil & Lubricants	Pg 94
☐ Maintenance Parts	Pa 96

#### **EVERYTHING YOU NEED TO GEAR UP FOR THE RIDE**

☐ Apparel & Helmets Pq 108



BUILD YOUR OWN RANGER." POLARIS.COM/RANGER

### OVERHEAD

# PROTECTION

TO SHIELD AGAINST DRIVING RAIN OR THE BLISTERING SUN. a roof is the first must-have of the Polaris Engineered™ cab components. Choose from poly, steel or canvas, and get on your way with protective peace of mind.



#### POLY

Lightweight, durable and impact-resistant. A poly roof can take the abuse of a tough trail and still protect.

The State of State of

#### ROOF LINERS

Get a touch of premium comfort, reduce cab noise and hide wiring. Roof liners are included with all premium poly roofs, add a roof liner to your sport roof for added fit and finish.

#### **PREMIUM ROOF - POLY**

» POLARIS° PURSUIT° CAMO • 2882913 • \$729 95

» BLACK • 2882912 • \$539 99

XP 1000 '17-19

\* INCLUDES ROOF LINER



#### SPORT ROOF - POLY TOPSELLER

» BLACK • 2882911 • \$329 89



#### PREMIUM ROOF LINER

XP 1000 '17-19





#### **PREMIUM ROOF CREW - POLY** » POLARIS® PURSUIT® CAMO PREMIUM

· 2883277 · \$1,239 99 // 1// CREW XP 1000 '17-19

\* ROOF LINER INCLUDED WITH CAMO



#### SPORT ROOF CREW - POLY TOPSELLER

» BLACK • 2883274 • \$539 99 // 1// CREW XP 1000 '17-19



#### **PREMIUM ROOF CREW LINER**

» 2883457 • **\$259** \*\* // = /// CREW XP 1000 '17-19



### \* WORKS WITH 2882911, 2882912, 2882913





# STEEL

For the ultimate in strength and protection.

#### **CANVAS**

Lightweight and easy to clean. Canvas roofs install simply and store easily.

#### **HD ROOF - STEEL**


» 2879881 · \$729 99

XP 1000 '17-19 \* ROOF LINER INCLUDED

#### **LIGHTWEIGHT ROOF - CANVAS**

» 2879039 · \$259 99

XP 1000 '17-19



#### **HD ROOF CREW - STEEL** » 2880334 · \$929 99

CREW XP 1000 '17-19

LIGHTWEIGHT **ROOF CREW - CANVAS** 

» 2879898 · \$419 99

CREW XP 1000 '17-19

#### POLARIS ENGINEERED™ ADVANTAGES



#### **SEALED COVERAGE**

Just as roof shingles overlap for seamless coverage, roofs extend over other cab components to add even more protection against the elements, delivering the best fit and the best seal.



#### **KEEP MOISTURE MOVING**

Keep precipitation moving with integrated roof water channels that direct water away from the cab even when you're stationary.



#### PREMIUM FINISH & **OUIETER RIDE**

Roof liners provide a clean look by hiding wiring, and absorb noise for a quieter ride.



#### **REVOLUTIONARY** INSTALLATION

Roofs install directly into mounting points in the cab frame.

# **ULTIMATE CLARITY** WITH GLASS

FOR THE ULTIMATE IN SCRATCH RESISTANCE AND CLARITY,

nothing beats glass. It has the most optical clarity of any windshield material, so you can keep riding regardless of the weather. Reduce the dust swirl from the windshield and roof by adding a rear panel to keep the cab clean and comfortable.



# **REAR PANELS**



#### **REDUCE IN-CAB DUST SWIRL BY ADDING A REAR PANEL**

With a windshield and roof installed, turbulent air develops behind the cab. Add a rear panel to reduce dust intrusion from this swirl.



### **REAR PANEL - SLIDING GLASS**

Sliding window provides ventilation, cab comfort and access to cargo in rear box

» 2879015 · \$**729** 99



REAR PANEL - GLASS TOPSELLER

» 2879013 · \$389 99

XP 1000 '17-19, CREW XP 1000 '17-19



# WINDSHIELDS



#### TIP-OUT WINDSHIELD - GLASS TOPSELLER

- Offers 3 positions-open, closed
- Tip-out design allows for partial
- · Gas shocks assist in easy opening
- · 360° gasket for reliable protection and comfort

#### dampening and optimized

- Bolt-on design installs directly on

Improved interior sound

• Designated mounting locations

· Automotive-style curved glass · Scratch-resistant safety glass

#### » 2882874 · \$1.239 99

XP 1000 '18-19. CREW XP 1000 '19





ADD ALL-WEATHER VISIBILITY WINDSHIELD WIPER & WASHER SYSTEM



#### LOCK & RIDE FULL WINDSHIELD - GLASS TOPSELLER

· Provides the highest level of scratch resistance

» 2882191 • \$**729** 99



# **AIRTIGHT GASKET SEAL**

POLARIS ENGINEERED™

ADVANTAGES

RANGER® windshields feature a 360° gasket seal, preventing moisture and dust from entering



#### **MULTI-FUNCTION FEATURES**

Venting options are useful for controlling airflow into the cab. This allows you to regulate the temperature inside. A low-profile exterior framework on the windshields gives an unobstructed field of vision



#### **REVOLUTIONARY** INSTALLATION

Every Lock & Ride® windshield utilizes a unique clamp that secures your windshield with the perfect amount of hold for rough trail conditions, yet still allows for easy, tool-less removal.



XP 1000 '17-19, CREW XP 1000 '17-19

# DURABLE

RANGER XP°1000

# POLY PROTECTION

LIGHT AND FLEXIBLE, poly is impact-resistant, providing long-term value and protection. Whether you choose hard coat or general poly, you can hit the trail or job site with confidence, protection, and durability.



# **WINDSHIELDS**



#### FULL WINDSHIELD VENTED - HARD COAT POLY TOPSELLER

- · Frameless design for maximum visibility
- Added vents for airflow on a hot day or defrosting on a cold day
- » 2883266 · \$569 95

XP 1000 '17-19, CREW XP 1000 '17-19



### FULL WINDSHIELD

- HARD COAT POLY
- · Frameless design for maximum visibility
- » 2883300 · \$519 99

XP 1000 '17-19 CREW XP 1000 '17-19



ADD ALL-WEATHER VISIBILITY WINDSHIELD WIPER & WASHER SYSTEM

#### HARD COAT POLY WINDSHIELD **WIPER & WASHER SYSTEM** MOUNTING BRACKET

- · Required to use wiper on 2883266 or 2883300
- » 2207624 **54** 99



REAR PANELS

**REDUCE IN-CAB DUST SWIRL** BY ADDING A REAR PANEL

With a windshield and roof install turbulent air develops behind the cab. Add a rear panel to reduce

dust intrusion from this swirl.

#### REAR PANEL - POLY POLARIS' PURSUIT' CAMO #\\=\\\=\\\

- Strong, thick polycarbonate provides outstanding impact and scratch resistance
- Installs in contours of cab frame with 360° gasketing for outstanding protection, comfort, fit and finis
- » 2883774 · \$419 99



### REAR PANEL - POLY CLEAR TOPSELLER

- · Strong, thick polycarbonate provides outstanding
- Installs in contours of cab frame with 360° gasketing for outstanding protection, comfort, fit and finis



### HARD COAT POLY

- Two venting options: fully sealed, flip-down or remove upper half for some protection with
- » 2883261 · \$469 99

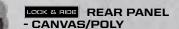


- · Frameless design for maximum visibility
- » 2883278 · \$419 99 XP 1000 '17-19. CREW XP 1000 '17-19

# HALF WINDSHIELD - POLY

- ullet Deflects air flow from straight on, but still provides air flow in the cab
- » 2883301 · \$209 99

XP 1000 '17-19, CREW XP 1000 '17-19



- Heavy-duty cinch-tight buckles for a snug, secure fit
- Panel installs easily into integrated mounting locations
- » 2879040 · \$209 99





#### **VENTING OPTIONS**

Venting options are useful for controlling airflow into the cab. This allows you to regulate the temperature inside.



#### REVOLUTIONARY INSTALLATION

Every Lock & Ride® windshield utilizes a unique clamp that secures your windshield with the perfect amount of hold for rough trail conditions, yet still allows for easy, tool-less removal.

RANGER® CLEARVIEW DOORS



RANGER PRO SHIELD

**DOOR STYLES** 



MANUAL CRANK WINDOW DOORS







**POLY DOORS** 

RANGER® HUNTER DOORS



**CANVAS DOORS** 

ZIP WINDOW DOORS

•	 	 	_	

RANGER PRO SHIELD™ CAB SYSTEM	PRO SHIELD GAIS SYSTEM	PRO SHIELD GAS SYSTEM		PRO SHIELD ONG SYSTEM	PRO SHIELD  CAS SYSTEM	NEW YORK
WINDOW TYPE	GLASS	GLASS		GLASS	GLASS	CLEAR POLY
WINDOW VENTILATION	POWER	MANUAL CRANK	OPEN TOP	HINGED	HINGED	ZIPPED
VISIBILITY	UPPER	UPPER	UPPER	UPPER	UPPER + LOWER	UPPER + PARTIAL LOWER
STORAGE COMPARTMENT	STANDARD	STANDARD	STANDARD			
AUDIO-READY / SPEAKER MOUNT	STANDARD, PRE-WIRED	STANDARD			A SECOND TO SECOND	0.8
PREMIUM TPE LINER	STANDARD	STANDARD	STANDARD			
PREMIUM TPE LINER	STANDAKU	STANDARU	STANDARD			

SPECIAL FEATURES

BUILT-IN FLOOR LIGHT, **COLORED ACCENT PANELS AVAILABLE** 

POWER WINDOW DOORS

**COLORED ACCENT PANELS AVAILABLE** 

COLORED ACCENT PANELS **AVAILABLE** 

HALF DOORS

**DURABLE POLY CONSTRUCTION,** POLARIS' PURSUIT' CAMO

**DURABLE POLY CONSTRUCTION** 

**AVAILABLE IN** POLARIS' PURSUIT' CAMO

POLARIS.COM/ShopRANGER Premium Doors shown with optional accent panels, see page 22 for more details

#### PREMIUM POLY DOOR **FEATURES**

- · TPE Inside liner is soft to the touch & easy to clean
- Interior & Exterior easy to use handles
- · Built-in storage
- 1" Tube frames & injection modeled rigid plastic
- Pre-designated mounts for speakers (front doors only)
- Integrated panels, allowing for color matching customization

See more detail on p. 20



# THE BEST CAB COMPLETED

**GET UNMATCHED PERFORMANCE AND THE BEST SEAL** with the RANGER Pro Shield Cab System door line.



**PREMIUM POLY DOORS POLY DOORS CANVAS DOORS** 

#### POWER WINDOW

• The ultimate door offering power windows, switches mounted on the door and built-in floor light.

#### MANUAL CRANK WINDOW | HALF

• A premium, door offering manual crank windows for airflow adjustment in the cab.

the off-road with an open-air

#### EXTERIOR DOOR ACCENT PANELS

- Replace stock gloss black accent panels with color-matched accent panels
  Painted plastic and clear-coated for UV protection
- Install easily with a single screw
- · Comes as a pair

#### RANGER® HUNTER

- Tough clear poly shell extends from the bottom of the door until it meets the upper-hinged glass window
- Premium Polaris® Pursuit® Camo pattern offers extensive camo coverage

#### RANGER® CLEARVIEW

- · Deliver nearly uninterrupted visibility and maximum ambient lighting inside the cab
- Tough clear poly shell extends from the bottom of the door until it meets the upper-hinged glass window

#### ZIP WINDOW

· Lightweight, durable protection with adjustable zipper ventilation and see-through bottom panel.

#### Premium Doors come with Gloss Black Exterior Door Accent Panels, images below are shown with the optional Exterior Door Accent Panels



PÜLSE' Power Window Doors -Poly - Black 2882562 | \$3,159 99



Manual Crank Window Doors -Poly - Black 2882561 | \$2,649 99



Half Doors -2882559 | \$1,579 99







\_NEW\_



NEW





2883829-754 | \$39 99

**Rear Part Number** 

2883829-587 | \$99 99

NEW



\_N=W\_ 2883829-560 | \$39 99

\_N=W\_





Suede Metallic

2882870-577 | \$39 99

2883829-520 | \$39 99



RANGER" Hunter Doors -

Polaris" Pursuit" Camo

2883229 | \$2,329 99

RANGER® Hunter Doors -Rear - Polaris" Pursuit" Camo 2883633 | \$2,319 99



RANGER® ClearView Doors 2882901 | \$2,099 99



Zip Window Doors -Canvas - Black 2882902 | \$949 99

Zip Window Doors -Canvas - Polaris" Pursuit" Camo 2882903 | \$1,269 99

RANGER® ClearView Doors -Rear // IV/ 2883632 | \$2,099 99



Zip Window Doors -Rear - Canvas - Black 2883634 | \$949 99



Manual Crank Window Doors -Rear - Poly // IV/ 2883437 | \$2.649 99



Rear - Poly // // // 2883438 | \$1.579 99








# XP 1000 CAB COMFORT

# 8-VENT HEATER & PULSE DEFROST SYSTEM

- $\bullet$  Easily control the climate inside your cab in any season
- · Helps defrost windshields & keeps you warm or cool
- · Heat & fan dash-mounted controls
- Manual vents

> 2882753 · \$999 99

XP 1000 '18-19, CREW XP 1000 '19



#### **HEATED SEAT SYSTEM**

- Increase your comfort in the colder months with heated seats
- · Installs into stock seats
- » 2882905 · \$239 99

XP 1000 '18-19, CREW XP 1000 '19 CREW: FITS FRONT SEATS ONLY



#### **FLOOR MATS**

» 2882780 · \$124 99

XP 1000 '18-19, CREW XP 1000 '19 CREW: FITS FRONT SEATS ONLY




· Covers the back & bottom of seat

» REALTREE XTRA\* CAMO • 2883244-587 • \$229 99

» CARHARTT° BROWN • 2883244-218 • \$209 99

» CARHARTT° GRAVEL • 2883244-458 • \$209 99

XP 1000 '18-19. CREW XP 1000 '19 CREW: FITS FRONT SEATS ONLY





#### **CAB SEAL SYSTEM - 3 SEAT** (INCLUDED WITH PREMIUM & POLY DOORS)

• Included in all Premium & Poly Doors

» 2883253 · \$104 99



#### **NOISE REDUCTION SYSTEM**

» 2883489 · \$269 99

XP 1000 '18-19, CREW XP 1000 '19



With Polaris PULSE™ it's easy to add all your electrical accessories. See p. 26 to learn more.



# XP 1000 CAB CONVENIENCE

#### **WINDSHIELD WIPER & WASHER SYSTEM**

> 2882754 • \$519 99

XP 1000 '18-19, CREW XP 1000 '19

#### HARD COAT POLY WINDSHIELD WIPER & WASHER SYSTEM MOUNTING BRACKET

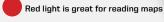
REQUIRED TO USE WIPER ON 2883266 OR 2883300

#### **MULTI-FUNCTION CAB LIGHT**


and blue lighting options



- LED dome light provide, white, red, gre
- Battery-operated and recharge when the vehicle is on
- · Can be removed to use as a flashlight in and around your vehicle







» 2882871 · \$104 99 XP 1000 '18-19, CREW XP 1000 '19





XP 1000 '18-19, CREW XP 1000 '19

> 2882764 • \$64 99 XP 1000 '18-19, CREW XP 1000 '19

» 2883246 · \$54 99

#### **LARGE REAR VIEW** MIRROR TOP SELLER

» 2879969 · \$64 99 XP 1000 '17-19, CREW XP 1000 '17-19

#### WIDE ANGLE **REAR VIEW MIRROR**

• Large 2.5" x 14" adjustable convex mirrored surface gives you a full-spectrum view

» 2881439 · \$134 99



#### **POLARIS® REMOTE GARAGE DOOR OPENER BY HOMELINK®**

- HomeLink" technology allows you to control up to two garage doors
- » 2882082 · \$159 99

A Requires Battery Connection Cable 2879685

#### **WORK BEACON LED LIGHT**

- 50' of illumination 360° around your vehicle
- · Ideal for plowing, hunting and nighttime utility work
- · Break-away construction protects the light in areas with tight clearance
- · Easily hinge the light up during use and hinge it



Items Required for Installation: Polaris PULSE Wiring Harness - 1 LED Light Bar (2883230)



Polaris PULSE™ is a revolutionary way to provide additional power locations on your vehicle, and makes adding electrical accessories a snap. Electrical accessories, such as dome lights or audio are easier to install on the roof, with designated routing areas and easy plug and play connections. Look for Mountify Polaris PULSE™ ready accessories.

RANGER XP°1000	
EASILY ADD ELECTRICAL ACCESSORIES	
ADD <b>XP 1000</b> ELECTRICAL SYSTEM ACCESSORIES IN 4 EASY STEPS	→

#### STEP 1

CHOOSE A POLARIS PULSE™ READY ROOF	3-SEAT	CREW
Premium Roof - Poly - Polaris* Pursuit* Camo	2882913 \$729 99	2883277 \$1,239 <sup>99</sup>
Premium Roof - Poly - Black	2882912 \$539 <sup>99</sup>	
Sport Roof - Poly - Black	2882911 \$329 99	2883274 \$539 <sup>99</sup>

#### STEP 2

ADD THE POLARIS PULSE® ROOF 6	3-SEAT	CREW
Polaris PULSE™ Roof 6	2882904 \$94 99	2882904 \$94 99

**POLARIS PULSE™ READY ROOF WIRING EXAMPLE** 

#### POLARIS PULSE" UNDERHOOD BUS BAR



#### THE FOLLOWING ACCESSORIES EASILY PLUG INTO THE FACTORY INSTALLED **POLARIS PULSE™ UNDER THE HOOD:**

8-Vent Heater & Defrost System, Heated Seats P. 24 Bluetooth", Apple" Control, AM/FM Dash Stereo & P. 29 2 x 5.25" Speakers by MB Quart\* P. 25 Horn

Plow Controller P. 57 P. 64 Light Bars

#### CREW XP 1000 POLARIS PULSE™ WIRING SHOWN

# STEP 3 ADD ACCESSORIES

POWER WINDOW DOORS	3-SEAT	CREW
Power Window Doors - Poly - Black	2882562 \$3,089 99	2882562 \$3,089 <sup>99</sup>
Polaris PULSE™ Wiring Harness - Crew Extension		\$20 99 \$883231

WINDSHIELD WIPER & WASHER SYSTEM	3-SEAT	CREW
Windshield Wiper & Washer System	2882754 \$519 <sup>99</sup>	2882754 \$519 <sup>99</sup>
Polaris PULSE" Wiring Harness - Crew Extension		\$20 99 \$20 99

AUDIO: VISOR AUDIO + REAR SPEAKERS	3-SEAT	CREW
Bluetooth", Apple" Control, AM/FM Visor Stereo & 4 x 6.5" Speakers by MB Quart"	\$829 99 \$882888	\$829 99 \$882888
2 x 6.5" 2-Way Rear Roof Speakers by MB Quart"	2882876 \$209 <sup>99</sup>	2882876 \$209 <sup>99</sup>
Polaris PULSE" Wiring Harness - Crew Extension		\$20 <sup>99</sup>

AUDIO: DASH RADIO & VISOR SPEAKERS	3-SEAT	CREW
Bluetooth", Apple" Control, AM/FM Dash Stereo 8 2 x 5.25" Speakers by MB Quart"	2882750 \$619 <sup>99</sup>	2882750 \$619 <sup>99</sup>
4 x 6.5" 2-Way Visor Speakers by MB Quart*	\$619 99 \$619 99	\$619 <sup>99</sup>
Polaris PULSE" Wiring Harness - Crew Extension		\$20 <sup>99</sup>
MULTI-FUNCTION DOME LIGHT	3-SEAT	CREW

MULTI-FUNCTION DOME LIGHT	3-SEAT	CREW
Multi-Function Cab Light (Front) †	2882871 \$104 <sup>99</sup>	2882871 \$104 <sup>99</sup>
Polaris PULSE" Wiring Harness - Crew Extension		\$20 99 \$283231

<sup>†</sup>To add a Multi-Function Dome light for rear passengers, simply add an additional 2882871

#### STEP 4

CONCEAL WIRING FOR A FINISHED, COMFORTABLE LOOK	3-SEAT	CREW
Premium Roof Liner	2882914 \$209 <sup>99</sup>	2883457 \$259 99

#### **EASILY ADD LIGHTING** WITH POLARIS PULSE™



With Polaris Pulse™ it's easy to add Rigid® and Pro Armor® lighting to your RANGER®, all LED Light bars listed on pages 64-65 are Polaris Pulse™ ready, making installation that much easier.

#### POLARIS PULSE" LIGHT BAR WIRING LOCATIONS

- FRONT BUMPER

- ROOF - FRONT MOUNTED
- ROOF - REAR MOUNTED
\*CREW ROOF - REAR MOUNTED (REQUIRES EXTENSION)

#### 1 LIGHT WITH 1 SWITCH

• Polaris PULSE" Wiring Harness - 1 LED Light Bar • 2883230 • \$84 99

#### 2 LIGHTS WITH 1 SWITCH


- Polaris PULSE" Wiring Harness 1 LED Light Bar 2883230 \$84 99
- · Y-Harness · 2879860 · \$15 99

#### 2 LIGHTS WITH 2 SWITCHES

- · Polaris PULSE" Wiring Harness 1 LED Light Bar · 2883230 · \$84 99
- Polaris PULSE" Wiring Harness 1 LED Light Bar 2883230 \$84 99

#### EXTENSIONS FOR CREW

• Polaris PULSE" Wiring Harness - 1 LED Light Bar - Crew Extension • 2883231 • \$20 99



OFF-ROAD GRADE AUDIO

**MB**QUART

RANGER XP°1000

**BUILD YOUR SYSTEM** 









These solutions get you well on your way to hitting the trails with your favorite tunes. Each features head units, allowing you to control audio delivery. Both the Dash Stereo and Visor Stereo are all-in-one solutions that can serve as the base and expanded system with more speakers.



#### BLUETOOTH\*, APPLE\* CONTROL, AM/FM DASH STEREO & 2 X 5.25" SPEAKERS BY MB QUART\*

- All-in-one solution for giving your vehicle a performance-ready sound system
- AM/FM tuner with external antenna for reliable reception
- Powerful 45-watt x 4 channel amplifier
- Two off-road grade 5.25" speakers
- » 2882750 **619** 99 XP 1000 '18-19, CREW XP 1000 '19

# to customize system

for wireless streaming

» 2882030 • **\*619** <sup>98</sup> CREW XP 1000 '17-18

A Requires Battery Connection Cable

USB input and Bluetooth\* compatible

System mounts into pre-designated

Easily add on other components

mounting locations in the vehicle dash



#### BLUETOOTH\*, APPLE\* CONTROL, AM/FM VISOR STEREO & 4 X 6.5\* SPEAKERS BY MB QUART\*

- One-step audio solution for your off-road vehicle audio system
- AM/FM/USB/Bluetooth" stereo with external antenna for reliable reception
- Integrated 300-watt amplifier
- Four 6.5" off-road grade coaxial speakers with .75" titanium dome tweeters
- Remote mount USB/3.5mm input plug for a dash panel
- Includes all of the necessary mounting hardware and new plug for wiring

#### » 5885888 • **\$859** aa

XP 1000 '18-19, CREW XP 1000 '19

#### **ADD-ON SPEAKERS**

Your RANGER' is ready for work, but is it ready to entertain? From a simple two-speaker setup to a complete system – BUILD IT YOUR WAY.



#### 2 X 6.5" 2-WAY REAR ROOF SPEAKERS BY MB QUART°

Installs in the rear

Connects to either

the Dash Audio Kit

or the Premium

• IPX67 rated

Kit includes

corners of the roof with simple hand

- Enhance any audio system in your RANGER\*
- Two 6.5" off-road grade coaxial speakers with .75" titanium dome
- tweeters Audio Visor
- » 2882876 **\$209** 99

XP 1000 '18-19, CREW XP 1000 '19



#### 2 X 6.5" 2-WAY DOOR SPEAKERS BY MB QUART®

- Uncompromising sound quality & performance
- Two 6.5" off-road grade coaxial and installs in speakers with .75" minutes using titanium dome tweeters
- » 2882889 **\$209** 99

XP 1000 '18-19, CREW XP 1000 '19

### • Integrated 300-watt amplifier

- Four 6.5" off-road grade coaxial speakers with .75" titanium dome tweeters
- Installs easily under the RANGER" roof using simple hand tools
- 6 switch blanks offer convenient locations for additional switched accessories
- » 2882891 **619** <sup>99</sup>

BY MB QUART®

XP 1000 '18-19, CREW XP 1000 '19




# BLUETOOTH\*, APPLE\* CONTROL, AM/FM DASH STEREO AMPLIFIER BY MB QUART\*

This add-on amplifier is used when adding additional speakers.
 See charts on following page for when necessary

» 2883408 · \$189 99

XP 1000 '18-19, CREW XP 1000 '19



### **AUDIO SYSTEMS**

**ROOF + DOOR + VISOR SPEAKERS** 

**SPEAKERS** 

**HEAD UNIT** 

2882750 Dash Stereo \$61999

SPEAKERS

\$61999

HARNESSES

2882904 Polaris PULSE" Roof 6\* \$9499

3-SEAT \$1,754 \*\* TOTAL: CREW\*\*\* \$1,775

**DOOR + VISOR SPEAKERS** 



**HEAD UNIT** 

2882750 Dash Stereo

**SPEAKERS** 

HEAD UNIT DASH STEREO & SPEAKERS

**HARNESSES** 

2882904 Polaris PIII SF\* Roof 6\* \$9499

3-SEAT \$1,544° TOTAL: CREW\*\*\* \$1.565

**REAR ROOF + VISOR SPEAKERS** 



**HEAD UNIT** 

2882750 Dash Stereo \$61999

**SPEAKERS** 

2882876 Rear Roof Speakers\* \$2099

HARNESSES

2882904 Polaris PIII SF" Roof 6\* \$9499

3-SEAT \$1,544° TOTAL: CREW\*\*\* \$1,565

6

SPEAKERS

**DOOR SPEAKERS** 

HEAD UNIT

2882888 Visor Stereo

**SPEAKERS** 

**VISOR SPEAKERS** 



**HEAD UNIT** 

2882750 Dash Stereo

**SPEAKERS** 

**HARNESSES** 

2882904 Polaris PULSE" Roof 6\*

3-SEAT \$1.334 TOTAL: CREW\*\*\* \$1.355

► LOUD

**REAR ROOF + DOOR SPEAKERS** 



**HEAD UNIT** 

2882750 Dash Stereo

**SPEAKERS** 

HARNESSES

2883408 Amnlifier

3-SEAT \$1.229 TOTAL: CREW \$1.229

**REAR ROOF SPEAKERS** 

6 SPEAKERS

**HEAD UNIT** 

2882750 Dash Stereo

2882876 Rear Roof Speakers\* \$20995

**SPEAKERS** 

None Required

3-SEAT \$829 TOTAL: CREW \$829

**DOOR SPEAKERS** 

SPEAKERS

**HEAD UNIT** 

2882750 Dash Stereo

**SPEAKERS** 

**HARNESSES** HARNESSES

None Required

3-SEAT \$829 TOTAL: CREW \$829

**DASH STEREO + SPEAKERS** 

3-SEAT & CREW

**HEAD UNIT** 

2882750 Dash Stereo

**HARNESS** 

None Required

3-SEAT \$619 \*\* TOTAL: CREW \$619 \*\*

XP 1000 '18-19, CREW XP 1000 '19

**HEAD UNIT** 

2882030 Dash Radio

**HARNESS** 

2879685 Battery Connection

TOTAL:

CREW XP 1000 '17-18

# HEAD UNIT VISOR STEREO

**REAR ROOF SPEAKERS** 

#### LOUDEST + **REAR ROOF + DOOR SPEAKERS**

# 8 SPEAKERS

**HEAD UNIT** 

2882888 Visor Stereo

**SPEAKERS** 

HARNESSES

2882904 Polaris PIII SF" Roof 6\* \$9499

3-SEAT \$1,344° TOTAL CREW\*



SPEAKERS

**HEAD UNIT** 

2882888 Visor Stereo

**SPEAKERS** 2882876 Rear Roof Speakers\* \$20999

**HARNESSES** 2882904 Polaris PULSE\* Roof 6\* \$9495

3-SEAT \$1,134" TOTAL: XP 1000 '18-19, CREW XP 1000 '19

2882904 Polaris PULSE" Roof 6\* \$9499

HARNESSES

3-SEAT \$1,134° TOTAL: XP 1000 '18-19, CREW XP 1000 '19

#### **VISOR STEREO**



**HEAD UNIT** 

2882888 Visor Stereo

**HARNESSES** 

XP 1000 '18-19 CREW XP 1000 '19

2882904 Polaris PULSE" Roof 6\* \$9499

3-SEAT \$924\* TOTAL: CREW\*\*\* \$945



XP 1000 '18-19. CREW XP 1000 '19

READY ROOF REQUIRED - 3-SEAT: 2882911, 2882912 OR 2882913; CREW: 2883277 OR 2883274 AND POLARIS PULSE" CREW EXTENSION 2993231 \*\*\* TOTAL INCLUDES REQUIRED ITEM: 2883231 POLARIS PULSE" CREW EXTENSION \$20.99





# RANGER XP 900 MAKE IT YOURS. WORK HARD AND GET IT DONE with Polaris Engineered Accessories™ for your RANGER\*. Start with the ultimate in all-season performance and comfort with the best cab components in the industry. Then add in lighting, wheels, tires, a winch, Glacier® plows



and more. Find everything you need to outfit your trusted partner for the task at hand.



# RANGER XP 900 BUILD THE RIGHT TOOL FOR THE JOB.

#### **CAB COMFORT WITH THE RANGER PRO SHIELD™ CAB SYSTEM**

Roof	Pg 36
Windshield	Pg 38
Rear Panel	Pg 39
Doors	Pg 42
Cab Comfort	Pg 44
Off-Road Grade Audio	Pg 45

#### **MAKE WORK EASIER WITH THE RIGHT TOOLS FOR THE JOB**

☐ Polaris® Winches	Pg 54
☐ Rigid® & Pro Armor® Lighting	Pg 64
☐ Kolpin® & Polaris® Hunting Acce	<b>s.</b> Pg 76
☐ Cargo Bed Storage Options	Pg 48
☐ GLACIER® Plow Systems	Pg 58
☐ Pro Armor® Wheels & Tires	Pa 66

#### THE RIGHT STUFF TO MAINTAIN YOUR RANGER®

Oil & Lubricants	Pg 94
☐ Maintenance Parts	Pa 96

#### **EVERYTHING YOU NEED TO GEAR UP FOR THE RIDE**

☐ Apparel & Helmets Pq 108



BUILD YOUR OWN RANGER." POLARIS.COM/RANGER

## OVERHEAD

# PROTECTION

TO SHIELD AGAINST DRIVING RAIN OR THE BLISTERING SUN. a roof is the first must-have of the Polaris Engineered™ cab components. Choose from poly, steel or canvas, and get on your way with protective peace of mind.

#### POLY

Lightweight, durable and impact-resistant. A poly roof can take the abuse of a tough trail and still protect.

# ROOF LINERS

Get a touch of premium comfort, reduce cab noise and hide wiring. Roof liners are included with all premium poly

#### STEEL

For the ultimate in strength and protection.

#### **CANVAS**

Lightweight and easy to clean. Canvas roofs install simply and store easily.

#### **PREMIUM ROOF - POLY**

- » POLARIS° PURSUIT° CAMO 2882913 6729 95
- » BLACK 2882912 **\$539** 99
- XP 900 '13-19, DIESEL '15-18 \* INCLUDES ROOF LINER

### SPORT ROOF - POLY TOPSELLER

» BLACK • 2882911 • \$329 99 XP 900 '13-19, DIESEL '15-18

#### PREMIUM ROOF LINER

XP 900 '13-19, DIESEL '15-18 \* WORKS WITH 2882911, 2882912, 2882913

#### **HD ROOF - STEEL**

» 2879881 · \$729 99

XP 900 '13-19, DIESEL '15-18 \* ROOF LINER INCLUDED





#### **SEALED COVERAGE**

Just as roof shingles overlap for seamless coverage, roofs extend over other cab components to add even more protection against the elements, delivering the best fit and the best seal.



PREMIUM ROOF

CREW - POLY NEW

SPORT ROOF AND WELL

CREW - POLY TOPSELLER

» BLACK • 2883274 • **\$539** 99 CREW XP 900 '14-19, CREW DIESEL '15-18

PREMIUM ROOF

» 2883457 · \$259 99

**HD ROOF** 

**CREW - STEEL** 

LIGHTWEIGHT **ROOF CREW - CANVAS** 

CREW XP 900 '14-19. CREW DIESEL '15-18

» 2879898 • \$**419** 99

» 2880334 · \$929 99

CREW LINER

CREW XP 900 '14-19, CREW DIESEL '15-18

CREW XP 900 '14-19, CREW DIESEL '15-18 \* ROOF LINER INCLUDED WITH CAMO

» POLARIS® PURSUIT® CAMO • 2883277 • \$1.239 95

#### **KEEP MOISTURE MOVING**

Keep precipitation moving with integrated roof water channels that direct water away from the cab even when you're stationary.



#### PREMIUM FINISH & **OUIETER RIDE**

Roof liners provide a clean look by hiding wiring, and absorb noise for a quieter ride.



#### **REVOLUTIONARY** INSTALLATION

Roofs install directly into mounting points in the cab frame.



» 2879039 · \$259 99

XP 900 '13-19, DIESEL '15-18

# **ULTIMATE CLARITY** WITH GLASS

#### FOR THE ULTIMATE IN SCRATCH RESISTANCE AND CLARITY,

nothing beats glass. It has the most optical clarity of any windshield material, so you can keep riding regardless of the weather. Reduce the dust swirl from the windshield and roof by adding a rear panel to keep the cab clean and comfortable.



# **REAR PANELS**


#### **REDUCE IN-CAB DUST SWIRL BY ADDING A REAR PANEL**

With a windshield and roof installed, turbulent air develops behind the cab. Add a rear panel to reduce dust intrusion from this swirl.

### **REAR PANEL - SLIDING GLASS**

- Sliding window provides ventilation, cab comfort and access to cargo in rear box
- 2879015 · \$**729** 99

XP 900 '13-19, CREW XP 900 '14-19,



# REAR PANEL - GLASS TOPSELLER

» 2879013 · \$389 99 XP 900 '13-19, CREW XP 900 '14-19, DIESEL '15-18, CREW DIESEL '15-18

#### POLARIS ENGINEERED™ ADVANTAGES



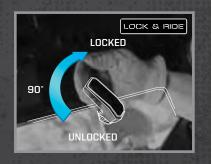
#### **AIRTIGHT GASKET SEAL**

RANGER® windshields feature a 360° gasket seal, preventing moisture and dust from entering



#### **MULTI-FUNCTION FEATURES**

Venting options are useful for controlling airflow into the cab. This allows you to regulate the temperature inside. A low-profile exterior framework on the windshields gives an unobstructed field of vision



#### **REVOLUTIONARY** INSTALLATION

Every Lock & Ride® windshield utilizes a unique clamp that secures your windshield with the perfect amount of hold for rough trail conditions, yet still allows for easy, tool-less removal.

# WINDSHIELDS



WIPER READY

#### TIP-OUT WINDSHIELD - GLASS TOPSELLER

- Offers 3 positions-open, closed
- Tip-out design allows for partial
- · Gas shocks assist in easy opening
- 360° gasket for reliable
- protection and comfort

#### » 2882189 • **\$1,239** 99

XP 900 '14-19, CREW XP 900 '14-19, DIESEL '15-18, CREW DIESEL '15-18



ADD ALL-WEATHER VISIBILITY WINDSHIELD WIPER & WASHER SYSTEM P. 44

· Automotive-style curved glass · Scratch-resistant safety glass

· Improved interior sound

dampening and optimized

· Bolt-on design installs directly on

• Designated mounting locations

LOCK & RIDE FULL WINDSHIELD - GLASS TOPSELLER

· Provides the highest level of scratch resistance

#### » 2882191 • \$**729** 99

XP 900 '13-19, CREW XP 900 '14-19, DIESEL '15-18, CREW DIESEL '15-18

# DURABLE

# POLY PROTECTION

LIGHT AND FLEXIBLE, poly is impact-resistant, providing long-term value and protection. Whether you choose hard coat or general poly, you can hit the trail or job site with confidence, protection, and durability.



**REAR PANELS** 

**REDUCE IN-CAB DUST SWIRL** BY ADDING A REAR PANEL

With a windshield and roof install turbulent air develops behind the cab. Add a rear panel to reduce

dust intrusion from this swirl.

POLARIS ENGINEERED™

ADVANTAGES

#### **AIRTIGHT GASKET SEAL**

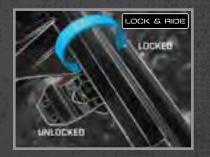
RANGER® windshields feature a 360° gasket seal, preventing moisture and dust from entering

Venting options are useful for

temperature inside.



controlling airflow into the cab. This allows you to regulate the



#### **REVOLUTIONARY** INSTALLATION

Every Lock & Ride® windshield utilizes a unique clamp that secures your windshield with the perfect amount of hold for rough trail conditions, yet still allows for easy, tool-less removal.

# **WINDSHIELDS**



FLIP-DOWN WINDSHIELD

• Two venting options: fully sealed, flip-down or

remove upper half for some protection with

- HARD COAT POLY

XP 900 '13-19, CREW XP 900 '14-19,

» 2881919 • **\$469** 99

# WIPER AVAILABLE WIPER AVAILABLE

#### FULL WINDSHIELD VENTED -**HARD COAT POLY**

- · Frameless design for maximum visibility
- · Added vents for airflow on a hot day or defrosting on a cold day
- » 2883266 \$**569** \$

XP 900 '13-19, CREW XP 900 '14-19,



ADD ALL-WEATHER VISIBILITY **& WASHER SYSTEM** 

#### WIPER & WASHER SYSTEM **MOUNTING BRACKET**

LOCK & RIDE FULL WINDSHIELD -

· Frameless design for maximum visibility

HARD COAT POLY

XP 900 '13-19, CREW XP 900 '14-19, DIESEL '15-18, CREW DIESEL '15-18

» 2207624 • **54** 99

» 2883300 · \$519 99



#### **FULL WINDSHIELD - POLY**

- · Frameless design for maximum visibility
- » 2883278 · \$419 99

XP 900 '13-19, CREW XP 900 '14-19, DIESEL '15-18, CREW DIESEL '15-18

#### HALF WINDSHIELD - POLY

- · Deflects air flow from straight on, but still provides air
- » 2879135 \$209 99 XP 900 '13-19, CREW XP 900 '14-19,

DIESEL '15-18, CREW DIESEL '15-18



#### OCK & RIDE REAR PANEL CANVAS/POLY

**REAR PANEL - POLY** 

XP 900 '13-19, CREW XP 900 '14-19,

DIESEL '15-18, CREW DIESEL '15-18

» 2883774 • \$**419** 99

2883773 · \$369 99 XP 900 '13-19. CREW XP 900 '14-19. DIESEL '15-18, CREW DIESEL '15-18

POLARIS' PURSUIT' CAMO NIN

• Installs in contours of cab frame with 360° gasketing for

REAR PANEL - POLY CLEAR TOPSELLER

Installs in contours of cab frame with 360° gasketing for

Strong, thick polycarbonate provides outstanding

outstanding protection, comfort, fit and finish

NEW

Strong, thick polycarbonate provides outstanding

outstanding protection, comfort, fit and fini

- Heavy-duty cinch-tight buckles for a snug, secure fit
- Panel installs easily into integrated mounting locations
- » 2879040 · \$209 99 XP 900 '13-19, CREW XP 900 '14-19.

DIESEL '15-18, CREW DIESEL '15-18

#### **TIP-OUT WINDSHIELD - POLY**

- · 3-position adjustable to control cab airflow
- New improved handle
- » 2880091 **929** 99 XP 900 '13-19 CREW XP 900 '14-19

DIESEL '15-18, CREW DIESEL '15-18

Other Cabs

SOUND DAMPENING

Select doors come standard with

sound-absorbing liners to help

**DOOR LINERS** 

reduce in-cab noise.

UNPRECEDENTED **VENTILATION OPTIONS** Choose from multiple window options –including power, hinged and zipper windows. This allows you to find the perfect amount

regulation.

**POLY REAR DOOR LINERS** 

reduce interior cab noise.

POWER WINDOW

RANGER XP°900

#### HINGED & FIXED WINDOW

 The ultimate door offering power • A premium, door offering hinged windows for airflow adjustment in the cab.
• Front Windows feature Glass

**PREMIUM POLY DOORS** 

#### RANGER® CLEARVIEW

- Deliver nearly uninterrupted visibility and maximum ambient lighting inside the cab
- Clear poly shell extends from the bottom of the door until the upper-hinged glass window

**POLY DOORS** 

· Add comfort, a finished look,

ZIP WINDOW

#### HALF DOORS

Keep the trail debris out while maintaining great airflow into the cab.

Heavy-duty steel frame with slam latch fits perfectly to the chassis.

STEEL DOORS



RANGER® ClearView Doors 2882188 | \$2,099 99



**CANVAS DOORS** 

Zip Window Doors -Canvas - Black 2878853 | \$949 99 Zip Window Doors canvas - Polaris® Pursuit® Camo 2882195 | \$1,169 99



Half Doors -Steel - Black 2879797 | \$849 99

Power Window Doors -Poly - Black 2880503 | \$2,749 99

Requires Battery Connection Cable

DOES NOT FIT HVAC MODELS DOES NOT FIT CREW MODELS

The Power Window Door is not an available option for the rear, the Fixed Window Door is recommended.



Hinged Window Doors - Hinged Window Doors -

2881253 | \$2,529 99

Fixed Window Doors -

Fixed Window Doors - Rear Poly - Polaris" Pursuit" Camo 2879641 | \$1.899 99 2880641 | \$2.849 99

Poly - Polaris" Pursuit" Camo

2881460 | \$3,369 99



Poly Rear Door Liners 2882197 | \$269 99



Zip Window Doors - Rear - Canvas - Black 2879899 | \$949 99

of ventilation and temperature

#### REVOLUTIONARY **INSTALLATION**

Adding or removing your doors is as simple as dropping them in and pulling them off. Easy, convenient, and takes only seconds to remove the restraint rubber strap.

**FRONT DOORS** (SET OF 2)

3-SEAT

3-SEAT

2880503

\$2 679 99

3-SEAT

2879754

3-SEAT

\$829 99

3-SEAT

2882030

2879270

3-SEAT

2882082

\$15999

2881483

2882914

\$2**09** 99

\$369 99

\$74 99

\$619 <sup>99</sup>

CRFW

\$54 99

2879685

2880503

\$2.679 99

2879754

\$519 99

CREW

2880023

\$829 99

CREW

\$61999

2882030

2879270

\$74 99

CREW

2882082

\$159 99

CREW

2881483

2883457

\$259 99

\$369 99

STEP 1

Battery Connection Cable

POWER WINDOW DOORS

Power Window Doors - Poly - Black

Windshield Wiper & Washer System

**HEATER & DEFROST SYSTEM** 

Bluetooth®, Apple® Control, AM/FM Dash Stereo &

Polaris® Remote Garage Door Opener by Homelink®

8-Vent Heater & Defrost System

AUDIO: DASH RADIO

DOME LIGHT

Dome Light

2 x 5.25" Speakers by MB Quart®

GARAGE DOOR OPENER

Rear View Camera Mirror

STEP 3

Premium Roof Liner

REAR VIEW CAMERA MIRROR

CONCEAL WIRING FOR A FINISHED, COMFORTABLE LOOK

ADD A BATTERY CONNECTION CABLE

**STEP 2** ADD ACCESSORIES

WINDSHIELD WIPER & WASHER SYSTEM

# RANGER XP°900 ADD COMFORT AND CAPABILITY

### XP 900 CAB COMFORT

**8-VENT HEATER** & DEFROST

your cab in any season

keeps you warm or cool

Manual vents

SYSTEM

» 2881508 · \$269 99

**EPS SYSTEM** 

» 2880083 • **\$1,339** 99

» 2880023 · \$999 99

Easily control the climate inside

Helps defrost windshields and

Heat and fan dash-mounted controls

XP 900 '13-19, CREW XP 900 '14-19,

♣ Requires Battery Connection Cable

DIESEL '15-18, CREW DIESEL '15-18

**NOISE REDUCTION** 

XP 900 '13-19, CREW XP 900 '14-19,

DIESEL '15-18, CREW DIESEL '15-18

(ELECTRIC POWER STEERING)

XP 900 '13-19, CREW XP 900 '14-19,

DIESEL '15-18, CREW DIESEL '15-18

**ROOF SEAL SYSTEM** 

· Included in all Premium & Poly Doors

- 3-PASSENGER

XP 900 '13-19, DIESEL '15-18

» 2879289 • **\$46** 99

SYSTEM TOP SELLE



#### HEATED SEAT SYSTEM

- · Increase your comfort in the colder
- · Installs into stock seats
- » 2879271 \$239 99

XP 900 '13-19, CREW XP 900 '14-19, DIESEL '15-18, CREW DIESEL '15-18 CREW: FITS FRONT SEATS ONLY

♣ Requires Battery Connection Cable

#### **CAB SEAL SYSTEM** - 3-PASSENGER / **CREW FRONT**

- Included with Premium Rear Doors
- » 2879385 \$**283** 29 XP 900 '13-19, CREW XP 900 '14-19. DIESEL

15-18, CREW DIESEL 15-18

#### **CAB SEAL SYSTEM** - CREW REAR

• Included with Premium Rear Doors

· Covers the back & bottom of seat

CREW: FITS FRONT SEATS ONLY

. Covers the back & bottom of seat

» REALTREE XTRA° CAMO • 2882351-587 • \$229 88

» CARHARTT® BROWN • 2882351-218 • \$209 88

» CARHARTT° GRAVEL • 2882351-458 • \$209 99

» REALTREE XTRA° CAMO • 2882352-587 • \$229 8

» CARHARTT° BROWN • 2882352-218 • \$209 88

» CARHARTT® GRAVEL • 2882352-458 • \$209 99

» 2879657 · \$189 99

CREW XP 900 '14-19, CREW DIESEL '15-18

POLARIS® RANGER XP® FULL-SIZE SEATSAVER® - SPLIT BENCH SEAT

XP 900 '13-19, CREW XP 900 '14-19, DIESEL '15-18, CREW DIESEL '15-18

XP 900 '13-19, CREW XP 900 '14-19, DIESEL '15-18, CREW DIESEL '15-18

**FULL-SIZE SEATSAVER®- FULL BENCH SEAT** 

# XP 900 CAB CONVENIENCE

#### WINDSHIELD WIPER & WASHER SYSTEM TOPSELLER

- » 2879754 \$519 99
- XP 900 '13-19, CREW XP 900 '14-19, DIESEL '15-18, CREW DIESEL '15-18
- ⚠ Requires Battery Connection Cable

#### HARD COAT POLY WINDSHIELD WIPER & WASHER MOUNTING BRACKET NINE

- Works with Hard Coat Poly Windshields 2883266 & 2883300
- » 2207624 · \$54 99

XP 900 '13-19, CREW XP 900 '14-19, DIESEL '15-18, CREW DIESEL '15-18

# LARGE REAR VIEW MIRROR TOPSELLER

» 2879969 • \$64 99

XP 900 '13-19, CREW XP 900 '14-19, DIESEL '15-18, CREW DIESEL '15-18

#### **WIDE ANGLE REAR VIEW MIRROR**

- Large 2.5" x 14" adjustable convex mirrored surface gives you a full-spectrum view
- » 2881439 · \$134 99

XP 900 '13-19, CREW XP 900 '14-19, DIESEL '15-18, CREW DIESEL '15-18

#### **DOME LIGHT**

- · Fits Poly and Premium Roofs only
- » 2879270 \$**74** 99

XP 900 '13-19, CREW XP 900 '14-19, DIESEL '15-18, CREW DIESEL '15-18

#### **SPEEDKEY**®

- Alternate key governs vehicle speed to 25 mph max. Vehicle owner controls level of power available.
- » 2879988 \$309 99

XP 900 '14-19, CREW XP 900 '14-19, '17-19 XP 1000, '19 XP 1000 CREW

#### **GATED SHIFTER**

- Creates positive shift points between forward and reverse gears
- Eliminates accidental shifts to park or high-range
- » 2880834 · \$104 99 XP 900 '13-19 CREW XP 900 '14-19. **DIESEL '15-18**

CREW DIESEL '15-18



#### **REVERSE WARNING ALERT**

» 2876228 · \$54 99

XP 900 '13-19, CREW XP 900 '14-19, DIESEL '15-18, CREW DIESEL '15-18

#### **DIESEL BLOCK HEATER**

» 2880826 · \$189 99 DIESEL '15-18, CREW DIESEL '15-18

» 2879273 · \$64 99

XP 900 '13-19, CREW XP 900 '14-19, DIESEL '15-18, CREW DIESEL '15-18

#### BLUETOOTH<sup>®</sup>, APPLE<sup>®</sup> CONTROL, AM/FM DASH STEREO & 2 X 5.25" SPEAKERS BY MB QUART®

- · All-in-one solution for giving your vehicle a performance-ready sound system
- antenna for reliable reception · Powerful 45-watt x 4 channel

AM/FM tuner with external

- Two off-road grade 5.25"
- USB input and Bluetooth compatible for wireless
- System mounts into predesignated mounting locations in the vehicle dash
- Fasily add on other components. to customize system
- » 2882030 · \$619 99

XP 900 '13-19, CREW XP 900 '14-19, DIESEL '15-18, CREW DIESEL '15-18

A Requires Battery Connection Cable

WATCH.

SHARE.

#### POLARIS® REMOTE GARAGE DOOR OPENER BY HOMELINK®

- HomeLink\* technology allows you to control up to two
- » 2882082 · \$159 9

XP 900 '13-19, CREW XP 900 '14-19, DIESEL '15-18 CREW DIESEL '15-18

Requires Battery Connection Cable



- Mirror automatically switches to a 4" back-up. display when shifting to reverse
- » 2881483 **\*369** 99

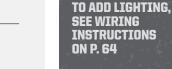
XP 900 '13-19, CREW XP 900 '14-19.



#### **REAR VIEW CAMERA MIRROR**

A Requires Battery Connection Cable







#### CREW: FITS FRONT SEATS ONLY POLARIS.COM/ShopRANGER

RANGER' 570 FULL-SIZE

BUILD THE RIGHT TOOL FOR THE JOB.

**CAB COMFORT WITH THE** 

**MAKE WORK EASIER WITH THE** 

☐ Rigid® & Pro Armor® Lighting

☐ Cargo Bed Storage Options

☐ Pro Armor® Wheels & Tires

☐ GLACIER® Plow Systems

**MAINTAIN YOUR RANGER®** ☐ Oil & Lubricants

**EVERYTHING YOU NEED TO GEAR UP FOR THE RIDE** 

BUILD YOUR OWN RANGER."

POLARIS.COM/RANGER

THE RIGHT STUFF TO

☐ Maintenance Parts

☐ Apparel & Helmets

☐ Kolpin® & Polaris® Hunting Acces. Pg 76

Pg 54

Pg 64

Pg 48

Pg 58

Pg 66

Pg 94

Pg 96

Pg 108

**RIGHT TOOLS FOR THE JOB** ☐ Polaris® Winches

**RANGER** \* CAB SYSTEM

Roof/Rear Panel

☐ Windshield Rear Panel ☐ Doors

☐ Roof



### ROOFS

#### **BIMINI SOFT TOP**

- Offers protection from sun and rain
- 570 FULL-SIZE '16-19

Lightweight, rugged polyethylene

» 2877946 · \$309 95

construction

- CREW 570 FULL-SIZE '16-19

- » CREW 2878755 **\*519** 99

SPORT ROOF TOPSELLER

- - » 2876963-067 \$104 99

- Tight-fitting canvas soft top with easy on/
- · Lightweight 600 denier, solution-dyed
- 570 FULL-SIZE '16-19

# **ROOF/REAR PANEL**



#### **CANVAS ROOF/REAR PANEL**

- · Constructed from premium, moldresistant polyester with IIV stabilizers
- Durable, heat-sealed vinyl window for crack
- » 2883471 · \$369 99 570 FULL-SIZE '16-19
- » 2877833-067 · \$569 99 CREW 570 FULL-SIZE '16-19

### REAR PANEL

- resistant black powdercoated finish
- » FRONT 2881662

570 FULL-SIZE '16-19, CREW 570 FULL-SIZE '16-19



#### HORN

» 2875048 • **\*74** 99 570 FULL-SIZE '16-19 » 2880631 · \$209 99

# **DOORS**

#### **RANGER® CANVAS DOORS**

- · Constructed from premium, mold-resistant polyester with UV stabilizers
- Durable, heat-sealed vinyl window for crack resistance
- · Zip-down windows for adjustable ventilation
- » 2876962-067 \$479 99 570 FULL-SIZE '16-19



# **PROTECTION**

#### **BRUSHGUARDS**

- Provides frontal impact · Can be used with resistance and headlight accessory winch or plow protection
- Durable, scratch- Does not interfere with rear cargo drop gate
  - » REAR 2881661

#### **REVERSE BEEPER**

570 FULL-SIZE '16-19

LOCK & RIDE

ADD STORAGE **to your ranger**° **570 P. 48** 

# **POLY WINDSHIELD**

• Optical-grade, .236"-thick polycarbonate for outstanding protection and visibility

WINDSHIELDS

- » HARD COAT 2879489 \$519 99 570 FULL-SIZE '16-19. CREW 570 FULL-SIZE '16-19
- » GENERAL PURPOSE 2876958 \$419 99 570 FULL-SIZE '16-19, CREW 570 FULL-SIZE '16-19

#### **HALF WINDSHIELD**

- Durable, optical-grade .177"-thick polycarbonate for impact-resistance
- · Half-height design delivers improved airflow for hot/dusty conditions
- · Retains sporty, rugged look
- » 2878756 \$209 99
- 570 FULL-SIZE '16-19, CREW 570 FULL-SIZE '16-19

- · Constructed from thick, impact resistant polycarbonate
- Delivers protection from the elements and a quieter ride
- Scratch-resistant for Contoured design vears of clear vision eliminates nerimeter framework for full
- » 2878165 · \$259 99
- 570 FULL-SIZE '16-19, CREW 570 FULL-SIZE '16-19

EXCLUSIVELY ON POLARIS® VEHICLES, LOCK & RIDE® ACCESSORIES LET YOU **OUICKLY CHANGE FROM ONE TASK TO ANOTHER WITH HUNDREDS OF OPTIONS.** 











#### **TIP-DOWN HEADACHE RACK**

- · Rack tips down for additional storage solutions with space below and multiple tie-down points
- Lightweight and heavy-duty rack protects the cab of your RANGER and lets you haul even more

#### » 2881531 • **369** 99

XP 1000 '17-19, CREW XP 1000 '17-19, XP 900 '13-19, CREW XP 900 '14-19, DIESEL '15-18, CREW DIESEL '15-18, 570 FULL-SIZE '16-19, CREW 570 FULL-SIZE '16-19 (DOES NOT FIT HIGHLIFTER MODELS)



- · Comes standard with a support bar that ties the two sides together for a sturdy cargo hold.
- Designed to attach to the Lock & Ride" Tip-Down Headache Rack for additional support and three-sided containment
- · Adjustable utility hooks provide more options for hanging tools, cords or gear

#### » 2882177 · \$519 99

XP 1000 '17-19, CREW XP 1000 '17-19, XP 900 '13-19, CREW XP 900 '14-19, DIESEL '15-18, CREW DIESEL '15-18, 570 FULL-SIZE '16-19, CREW 570 FULL-SIZE '16-19



#### LOCK & RIDE **BED RAILS**

- Heavy-duty steel construction with a rugged powder-coat finish
- · Features several additional tie-down points for load securing options

#### » 2881532 · \$129 99

XP 1000 '17-19, CREW XP 1000 '17-19, XP 900 '13-19, CREW XP 900 '14-19, DIESEL '15-18, CREW DIESEL '15-18, 570 FULL-SIZE '16-19, CREW 570 FULL-SIZE '16-19



### **BED EXTENDER/DIVIDER**

- · Extend or divide the cargo box
- · Installs in any location in the box
- Multiple tie-down points available to secure cargo
- » 2882752 · \$209 99
- XP 1000 '18-19, CREW XP 1000 '19 » 2879117 · \$209 99

CREW XP 1000 '17-18, XP 900 '13-19, CREW XP 900 '14-19, DIESEL CREW XP 1000 '17-18, XP 900 '13-19, CREW XP 900 '14-19, 14-18-18, CREW 570 FULL-SIZE '17-19 CREW XP 1000 '17-18, XP 900 '13-19, CREW XP 900 '14-19, DIESEL '15-18, CREW DIESEL '15-18



#### FRONT HOOD STORAGE RACK

- Front curve helps keep cargo in place when traveling
- · Provides additional protection
- Fully integrated pivots to gain under-hood access
- » 2882690 · \$369 99
- XP 1000 '18-19, CREW XP 1000 '19
- » 2881459 · \$369 99

#### LOCK & RIDE OUICKSTRAP

- The Quickest and Most Secure
  Way to Mount Polaris' Accessories
- Sold as a pair
- » 2882187 **41** 99

ALL COOLERS, RANGER® CARGO BOXES

#### LOCK & RIDE D-RINGS

 The most versatile Lock & Ride® accessory - add as many as you need to secure your cargo with bungee cords or straps

» 2881545 • \$30 99 ALL RANGER® CARGO BOXES

#### NEW 1.5" X 15' 5,500 LB **RATCHET STRAP**

- · Heavy duty webbing
- 5.500 Lb. Maximum Load / 1.833 Lb. Working Load
- » 2884031 · **41** 99

#### NEW 2" X 20' 10,000 LB RATCHET STRAP

- · Heavy duty webbing
- 10,000 Lb. Maximum Load /3,300 Lb. Working Load
- Floating D-Rings
- Double J-Hooks
- » 2884032 · \$30 99

#### <sup>1</sup> Storage box at front of cargo box if not used with Tip-down Headache Rack <sup>2</sup> Storage box at front of cargo box <sup>3</sup> Tool Rack at front of cargo box

BUILTIO ALLINACIRE

75+ COMBINATIONS

TO MAKE IT YOUR OWN

2881531

2881531

2882177

2882752

2883279

2881532

2881533

2881312

2882157

2879354

2879799

2882177

2882752

2883279

2881532

2881533

With a full line of Lock & Ride® accessories, you can haul more and do more. Use the chart below to see

what combinations work together.

2881312

2882157

2879354

2879799

2882353

2881484

Cargo Bed Mat

RANGER

**STORAGE MATRIX** 

XP 1000

XP 900

570 FULL-SIZE

### **TASK-SPECIFIC TOOLS**



• Be ready for an unexpected flat with a spare that's conveniently along for the ride

LOCK & RIDE SPARE TIRE MOUNT

» 2881529 • \$**209** 99 XP 1000 '17-19, CREW XP 1000 '17-19,

XP 900 '13-19, CREW XP 900 '14-19. 570 FULL-SIZE '16-19, CREW 570 FULL-SIZE '16-19



#### LOCK & RIDE WIRE SPOOLER

- Designed for a variety of wire spool sizes, does not work with barbed wire due to size of spools
- · Manual crank or accepts cordless drill
- · Mount post for hydraulic or manual fence post driver
- » 2883280 · **\$309** 99

XP 1000 '17-19, CREW XP 1000 '17-19, XP 900 '13-19, CREW XP 900 '14-19, DIESEL '15-18, CREW DIESEL '15-18, 570 FULL-SIZE '16-19, CREW 570 FULL-SIZE '16-19

# LOCK & RIDE TOOL RACK

· Attach on the inside or outside of the cargo bed

» 2881533 · **\$209** 99

XP 1000 '17-19. CREW XP 1000 '17-19. XP 900 '13-19, CREW XP 900 '14-19, DIESEL '15-18, CREW DIESEL '15-18, 570 FULL-SIZE '16-19, CREW 570 FULL-SIZE '16-19

### ORGANIZE & PROTECT



#### LOCK & RIDE CARGO BED **ENCLOSURE SYSTEM**

- Haul more with your RANGER\* and keep your items or
- · Builds with Lock & Ride" anchors so it can store flat
- · Top can be used as a tonneau cover
- » 2881312 · \$929 99

XP 1000 '17-19, CREW XP 1000 '17-19. XP 900 '13-19, CREW XP 900 '14-19, DIESEL '15-18, CREW DIESEL '15-18, 570 FULL-SIZE '16-19, CREW 570 FULL-SIZE '16-19 (DOES NOT FIT HIGHLIFTER MODELS)



#### LOCK & RIDE STORAGE BOX

- Enough room to store all the tools you need to get
- Internal organizational dividers keep gear from
- · Easily detaches from vehicle
- » 2883279 · \$339 99

XP 1000 '17-19. CREW XP 1000 '17-19. XP 900 '13-19, CREW XP 900 '14-19, DIESEL '15-18 CREW DIESEL '15-18 570 FULL-SIZE '16-19, CREW 570 FULL-SIZE '16-19



#### RANGER® GEAR VAULT

- Designed for a perfect fit in the cargo bed for the Full-Size RANGER\*, can also be used in other trucks
- · Water-resistant design, with two easy-to-pull handles with locking middle handle and two adjustable dividers to meet your hauling needs
- Integrated top depressions allow for an exact fit for the Lock & Ride" Dog Kennel, Polaris Northstar' Coolers (30 & 60 qt.), 5-gallon buckets and more
- » 2882353 **\*669** 99

XP 1000 '17-19, CREW XP 1000 '17-19. XP 900 '13-19, CREW XP 900 '14-19, DIESEL '15-18, CREW DIESEL '15-18, 570 FULL-SIZE '16-19, CREW 570 FULL-SIZE '16-19

# TOW & HAUL



#### TRAILER BALLS 2" BALL MOUNT

- » 2" WITH 3/4" SHANK
- » 1 <sup>7</sup>/<sub>8</sub>" WITH <sup>3</sup>/<sub>4</sub>" SHANK 2877602 • \$12 99



2875320 • **41** 99

- » 2" RECEIVER
  - » 1 ¼" X 1 ¼" RECEIVER 2830523 • \$39 95



#### 3:1 HITCHES /NEW

- » 2" X 2" RECEIVER
- » 1 %" REPLACEMENT BALL 2830524 • \$**9** 95 ALL RANGER® MODELS



# HITCH

- Standard 2" receiver mount bolts directly to the frame
- · UTV attachment works with Polaris® bumpers
- Rated at 100 lb tongue weight and 1000 lb towing
- » 2882782 \$**124** 99 XP 1000 '18-19, CREW XP 1000 '19
- » 2878846 \$124 99
- CREW XP 1000 '17-18, XP 900 '13-19, CREW XP 900 '14-19, DIESEL '15-18, CREW DIESEL '15-18



#### LOCK & RIDE **CHAINSAW MOUNT**

· Can be secured to the outside of the bed wall so your chainsaw is within reach at all times

XP 1000 '17-19, CREW XP 1000 '17-19,

XP 900 '13-19, CREW XP 900 '14-19. DIESEL '15-18, CREW DIESEL '15-18,

» 2879354 · \$134 99 570 FULL-SIZE '16-19. CREW 570 FULL-SIZE '16-19



HE RIGHT TOOL



OCK & RIDE **BOOMLESS UTILITY SPRAYER - 60 GALLON** 

» 2879799 · \$929 99

XP 1000 '17-19, CREW XP 1000 '17-19, XP 900 '13-19, CREW XP 900 '14-19, DIESEL '15-18, CREW DIESEL '15-18, 570 FULL-SIZE '16-19, CREW 570 FULL-SIZE '16-19

# **BED ESSENTIALS**

#### **CARGO BOX LIFT**

» 2882895 · \$619 99

XP 1000 '18-19, CREW XP 1000 '19

» 2882291 · \*619 99 CREW XP 1000 '17-18. XP 900 '13-19, CREW XP 900 '14-19



#### **CARGO BED MAT**

· Non-slip surface to better secure loads & keep cargo bed clean

» 2882751 · \$134 99

XP 1000 '18-19, CREW XP 1000 '19

» 2881484 · \$134 99 CREW XP 1000 '17-18, XP 900 '13-19, CREW XP 900 '14-19, DIESEL '15-18, CREW DIESEL '15-18, 570 FULL-SIZE '16-19, CREW 570 FULL-SIZE '16-19



#### FIRE EXTINGUISHER HOLDER

Only holds a 3.25" diameter extinguisher

· Quick release strap allows for easy use

» 2882158 · \$84 99 XP 1000 '17-19, CREW XP 1000 '17-19, XP 900 '13-19, CREW XP 900 '14-19, DIESEL '15-18, CREW DIESEL '15-18

RIDE & REPAIR **ESSENTIALS KIT** 

» 2881207 · \$104 99



# PROTECT YOUR INVESTMENT

#### THE BEST WAY TO PROTECT

your RANGER® is with durable, rugged Polaris® brushguards and guards. Engineered for heavy-duty use, these items are your best line of defense against unexpected encounters, and will keep you going strong even when on the toughest job.











#### ROCK GUARD WITH STEP NINE

- Reliable, hard-working protection for edges of vehicle
- · Integrated step with boot scraper
- · Mounts directly to the frame, instead of underneath, for maximum ground clearance
- Black e-coat and durable black powdercoated finish
- » 3-SEAT 2882530 \$209 99

XP 1000 '18-19

» CREW • 2883398 • \$369 99

CREW XP 1000 '19

#### **XP ROCK GUARD WITH STEP**

- · Durable, stamped plate steel construction
- · Provides additional protection to side of vehicle
- Integrated boot scraper helps keep interior clean
- » 3-SEAT 2878843 \$209 99 XP 900 '13-19, DIESEL '15-18

» CREW •2879622 • \$369 99

CREW XP 1000 '17-18, CREW XP 900 '14-19,

#### STANDARD BRUSHGUARDS

PERFECT FOR: INCREASED PROTECTION AROUND LIGHTING AND FENDERS







» FRONT • 2882531 • \$259 99 » REAR • 2882529 • \$209 99 XP 1000 '18-19, CREW XP 1000 '19

FRONT BRUSHGUARD DOES NOT FIT HIGHLIFTER MODELS



134" DIAMETER
STEEL TUBE CONSTRUCTION



» FRONT • 2878839 • \$259 99 » REAR • 2878840 • \$209 99

CREW XP 1000 '17-18, XP 900 '13-19, CREW XP 900 '14-19, DIESEL '15-18, CREW DIESEL '15-18 FRONT BRUSHGUARD DOES NOT FIT HIGHLIFTER MODELS

# **BRUSHGUARDS**

**EXTREME** 

PERFECT FOR: MAXIMUM PROTECTION, INTEGRATED MOUNTING POINTS





» FRONT • 2879201 • \$419 99

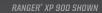
» REAR • 2878842 • \$419 99 CREW XP 1000 '17-18, XP 900 '13-19, CREW XP 900 '14-19, DIESEL '15-18, CREW DIESEL '15-18

#### **HMW SKID PLATE**

- Strong, ¾" thick lightweight HMW (high molecular weight) polyethylene construction withstands off-road impacts, protecting vehicle componen
- Molded specifically for the *RANGER* XP" underbody for sure fit & low-profile presence
- Bolts quickly & easily into designated, integrated installation
- » 2879686 **\$209** 99

#### **HMW A-ARM GUARDS**

- ight HMW (high mol
- Easy bolt-on design with mounting hardware included
- » FRONT 2882784 \$**209** 99 XP 1000 '18-19, CREW XP 1000 '19
- » REAR 2882787 \$209 99 XP 1000 '18-19, CREW XP 1000 '19
- » FRONT 2880553 **\$209** 99 CREW XP 1000 '17-18, XP 900 '13-19, CREW XP 900 '14-19, DIESEL '15-18, CREW DIESEL '15-18
- » REAR 2880554 **\$209** 99 CREW XP 1000 '17-18, XP 900 '13-19, CREW XP 900 '14-19, DIESEL '15-18, CREW DIESEL '15-18



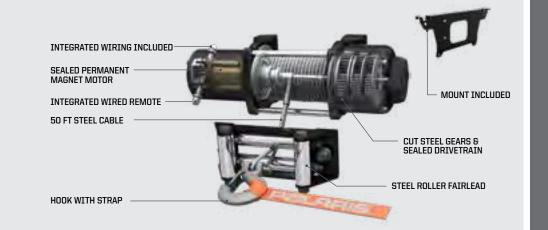
# PREMIUM FEATURES FOR **TOP-OF-THE-LINE POWER**





HEAVY DUTY SERIES PULLING POWER FOR

# **EVERYDAY USE & PERFORMANCE**



THERE'S A REASON THESE ARE THE BEST **WINCHES ON THE** MARKET.

Polaris® winches are fully sealed to keep out water, dust and other debris.



TESTED 1,200+ PULLS AT MAX LOAD, IT WORKS WHEN YOU NEED IT TO




**SEALED MOTOR &** HEAVY DUTY GEARS **OPERATE FULLY** SUBMERGED **UNDERWATER** 



**BUILT TO WITHSTAND** -20°F TEMPERATURES



**MILITARY** TESTED 8 **APPROVED** 



TOUGH. DEPENDABLE.

PRO HEAVY DUTY SERIES

# PREMIUM FEATURES FOR

# **TOP-OF-THE-LINE POWER**



PREASSEMBLED

Winch ready to install out of the box. Attached to mount and pre-wired. Offered on RANGER XP® 1000 MY18-19,



and RANGER CREW® XP 1000 MY19.

50 Ft. range wireless remote control with unique code for interference-free operation

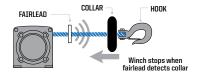


- · Lightweight & Easy to Handle
- Superior Flexibility
- · Greater Strength than Steel Cable
- •50ft Long

# **AUTO STOP TECHNOLOGY**

Auto Stop Technology stops winch at end of pull to prevent driveline stress and plow overlifting

3. Set Winch Dial to ROPE RECOVERY (H)



# HEAVY DUTY SERIES PULLING POWER FOR

# **EVERYDAY USE & PERFORMANCE**



- · Cut steel gears for improved durability
- · Steel spool can handle extreme loads
- 40% guieter near-silent free spooling
- Sealed motor and drivetrain
- High-powered contactor
- Integrated wiring and mount plates ensure perfect fit

### UD DUI VDIC® NU MINUL

2880929 \$5499

3 STEPS FOR ADDING A WINCH:	<b>1</b> FIND YOUR MACHINE	<b>2</b> CHOOSE BETV	WEEN POLARIS® PRO HD	OR POLARIS	S® HD WINCH	3 ADD CABLES
			PRO HEAVY DUTY SERIES	I-II) HEAV	Y DUTY SERIES	
	MODEL	6,000 LB. WINCH SERIES	4,500 LB. WINCH SERIES	4,500 LB. WINCH SERIES	3,500 LB. WINCH SERIES	REQUIRED BATTERY CONNECTION CABLES
To a second	XP 1000 18-19 CREW XP 1000 19	<b>2882710</b> \$949 99	<b>2882711</b> \$849 99	<b>2882714</b> \$619 <sup>99</sup>		STANDARD On all models
	CREW XP 1000 '17-18 XP 900 '13-19 CREW XP 900 '14-19 DIESEL '15-18 CREW DIESEL '15-18	<b>2882237</b> \$949 99	100 SELLER 2882236 \$849 99	<b>2881667</b> \$61999		3-Seat Models: <b>2879388</b> \$36 <sup>99</sup> Crew Models: <b>2879685</b> \$54 <sup>99</sup>
	<b>570 FULL SIZE</b> '16-19 <b>CREW 570 FULL-SIZE</b> '16-19		<b>2882238</b> \$849 <sup>99</sup>		<b>2881669</b> \$46999	3-Seat Models: <b>2879388</b> \$36 99 Crew Models: <b>2879685</b> \$54 99
	570 '15-19 CREW 570-4 '15-19 500 '17-19		<b>2882238</b> \$84999		TOPSELLER / 2881669	2-Seat Models: <b>2879990</b> \$36 99 Crew Models:

# **UPGRADE** YOUR POLARIS® HD WINCH **ACCESSORIES**

#### **POLARIS® WIRELESS** WINCH REMOTE

- · Allows for remote operation of Polaris" HD winch
- Up to 50' range with LED indicator
- · Direct plug and play operation
- » 2879316 · \$134 99
- Works with 2881667, 2881669 » 2883455 • \$**134** 99
- Works with Polaris® HD 4,500 Lb. Winch 2882714

#### **POWER CONTROLLER**

- Control your winch and plow hydraulics directly from the shift knob
- Ideal for plowing; lift and angle directly at your fingertips
- » 2883247 · \$209 99
- XP 1000 '18-19, CREW XP 1000 '19 CONTROLS HYDRAULICS, DOES NOT CONTROL WINCH
- » 2879227 **41** 99
- CREW XP 1000 '17-18, XP 900 '13-19, CREW XP 900 '14-19, DIESEL '14-18-18, 570 FULL-SIZE '17-19, 570 '14-19, CREW 570-4 '14-19, 500 '11-19, EV '11-19, EV LI-ION '18

#### **AUTO STOP TECHNOLOGY WINCH UPGRADE**

- Machined from billet aluminum and weighs less than common steel fairleads
- · Installs easily in place of stock fairlead
- Requires synthetic winch rope (not included) (not compatible with steel cable)
- » 2883454 · \$109 99
- Works with Polaris\* HD 4,500 Lb. Winch 2882714
- » 2881692 \$104 99
- Works with Polaris® HD 4,500 Lb. Winch 2881667
- » 2881693 · \$104 99
- Works with Polaris HD 3,500 Lb. Winch 2881669

#### POLARIS WIRED WINCH REMOTE CONTROL

- Must order remote handle and socket together
- » REMOTE HANDLE 4013466 **62** 99
- Works with all models
- » SOCKET 4017102 \$40 99
- XP 1000 '18-19, CREW XP 1000 '19
- » SOCKET 4014228 \$48 49
- All RANGER Models Except those listed for 4017102

#### SYNTHETIC **WINCH ROPE**

» 2879188 • **\$179** 99

» 2879187 · \$134 99

3,500 LB. (with Hook)

» 2878888 • \$79 99 NEW



# \*5 4 5 1 3 R

# PLOW SYSTEM

# EASILY CONQUER **WINTER'S WORST**

Install a Polaris® Glacier® plow system and move some serious snow when winter's wrath comes calling. Only with a Glacier® plow do you get drive up and plow capability with simple Lock & Ride® installation and removal. Choose from the unbeatable capability of the top-of-the-line Glacier® Pro HD, or get amazing performance and value with the Glacier® HD.

# THE POLARIS ENGINEERED ADVANTAGE

# LOCK & RIDE INSTALLATION



# ROBUST PLOW FRAME

Constructed of heavy-duty steel with e-coated rust protection, giving you a durable system you can rely on season after season.




# SHEAR PIN PROTECTION



# **BLADE MATERIAL**

increased rigidity or a lightweight non-stick, poly blade that's easier on plowing surfaces.



# **CONVENIENT CONTROL**



#### DRIVE-UP. LINK UP.

The auto-retracting frame kickstand allows for convenient drive-in plow frame hook-up.



HYDRAULIC CONTROL FOR EXTREME

PLOW SYSTEM

\*GLACIER RB

A robust frame and tough blades, combined with a convenient hydraulic angle system. allow your Glacier® Pro HD to move serious snow while you remain comfortable. Thanks to Lock & Ride® technology, the Pro HD comes standard with a convenient kickstand attachment to the plow frame, giving you the easiest attachment.

View this RANGER® & make it your own POLARIS.COM/RANGERprohd1000

RANGER XP® 1000 EPS

#### **OPTIONAL HYDRAULIC CONTROL**

Control the blade without leaving the comfort of your cab by adding hydraulic lift and angle systems exclusive to Glacier® Pro HD.



3-SEAT & CREW GLACIER® PRO HD »72" Blades »Choice of poly or steel »Hydraulic lift & angle system option

72" POLY BLADE

#### 2-SEAT & CREW **570 FULL-SIZE & CREW**

GLACIER® PRO HD »72" OR 66" Blades »Choice of poly or steel

» Hydraulic angle system option

HYDRAULIC CONTROL

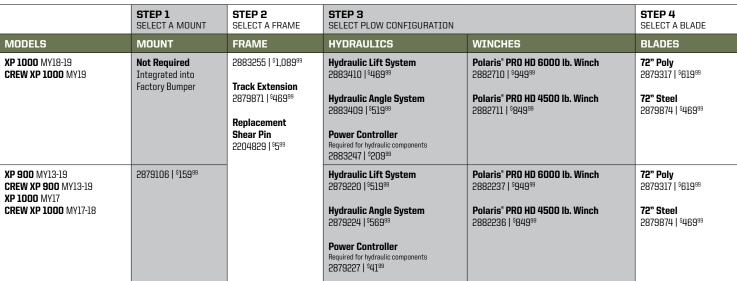


72" STEEL BLADE

Durable poly and steel blades are designed to push more. Choose a steel blade for longevity and increased rigidity or a lightweight non-stick, poly blade that's easier on plowing surfaces.

#### HYDRAULIC CONTROL **FOR EXTREME SNOW** REMOVAL

A robust frame and tough blades, combined with the option to add hydraulic controls, allow your Glacier® PRO HD to move serious snow while you remain comfortable. Thanks to Lock & Ride® technology. the PRO HD comes standard with a convenient kickstand attachment to the plow frame, giving you the easiest



# **XP 1000** MY18-19 **XP 1000** MY17 CREW XP 1000 MY17-18

# SELECT ACCESSORIES

**PLOW BLADE** SNOW DEFLECTOR

» 72" • 2858541 • \$64 99

» 66" · 2879866 · \$84 99 » 60" · 2871808 · \$64 99 QUICK RELEASE SKID SHOES

· Helps prevent blade wear

» PRO HD 2205071 . \$25 99

· Hardened steel for industrial strength

#### COIL SPRING SPACER

- Keep the front end of the vehicle up and improve ride quality when using a plow on strut or A-arm vehicles
- » 2872655 · \$16 99



#### **FOR EXTREME SNOW** REMOVAL A robust frame and tough

blades, combined with the option to add hydraulic controls, allow your Glacier® PRO HD to move serious snow while you remain comfortable. Thanks to Lock & Ride® technology. the PRO HD comes standard with a convenient kickstand attachment to the plow frame, giving you the easiest attachment.

	STEP 1 SELECT A MOUNT	STEP 2 SELECT A FRAME	STEP 3 SELECT PLOW CONFIGURATION	STEP 4 SELECT A BLADE	
MODELS	MOUNT	FRAME	HYDRAULICS	WINCH	BLADES
570 FULL-SIZE MY16-19 CREW 570 FULL-SIZE MY16-19	2880261   \$259**	2880260   \$46999 Track Extension 2880267   \$25999 Replacement Shear Pin 2205527   \$799	Hydraulic Angle System 2880266   \$619 <sup>99</sup> Power Controller Required for hydraulic components 2879227   \$41 <sup>99</sup>	Polaris* PRO HD 4500 lb. Winch 2882238   \$849 <sup>50</sup>	72" Steel 2880270   \$46999 66" Poly 2880269   \$41999 66" Steel 2880268   \$36999
570/500/ETX MY10-19 CREW 570 MY10-19 LT-TON EV & EV MY15-19	2880261   \$259 <sup>99</sup>		Hydraulic Angle System 2880266   \$619 <sup>99</sup> Power Controller Required for hydraulic components 2879227   \$41 <sup>99</sup>	Polaris* PRO HD 4500 lb. Winch 2882238   884959	72" Steel 2880270   \$46999 66" Poly 2880269   \$41999 66" Steel 2880268   \$36989

#### **WEAR BARS**

- Protect your plow blade » 72" 2204976 \$54 99
- and minimize wear on » HD 72" · 2879875 · \$109 99 » HD 66" · 2879868 · \$104 99
- » 66" · 2879867 · \$54 99
- » 60" · 2871806 · \$41 99
- Helps driver monitor
- **PLOW MARKER** plow blade position
- » 2204974 · \$15 99

**PLOW LINK** 

- · Sold in pairs
- » 2872726 \$30 95

\*GLACIER HD

PLOW SYSTEM

MAKE QUICK WORK OF

# THE SMALLER JOBS

Move some snow with the robust and capable Glacier® HD plow system, and discover why a major snowfall can be a the highlight of your week. With a robust frame, beefy poly and steel blade options, convenient Lock & Ride\* mounting and dismounting and amazing value, Glacier® HD is a great choice in the dead of winter.

View this RANGER® 6 make it your own POLARIS.COM/RANGERhd1000 RANGER XP® 1000 EPS

#### 3-SEAT & CREW GLACIER® HD »72" OR 66" Blades »Choice of poly or steel »Manual angle system standard

2-SEAT & CREW **570 FULL-SIZE & CREW** 

GLACIER® HD »66" Blades »Choice of poly or steel

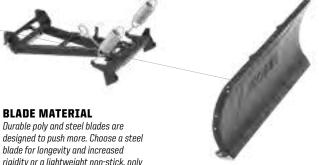




66" POLY BLADE

72" STEEL BLADE BEST FOR BIG JOBS YEAR AFTER YEAR

rigidity or a lightweight non-stick, poly blade that's easier on plowing surfaces.



	STEP 1 SELECT A MOUNT	STEP 2 SELECT A FRAME	STEP 3 SELECT A LIFT METHOD	STEP 4 SELECT A BLADE
MODELS	MOUNT	FRAME	WINCHES	BLADES
XP 1000 MY18-19 CREW XP 1000 MY19	Not Required Integrated into Factory Brushguard	2882927   \$469 <sup>99</sup> <b>Replacement Shear Pin</b> 2205527   \$7 <sup>99</sup>	Polaris* HD 4500 lb. Winch 2882714   \$619 <sup>99</sup>	<b>72" Steel</b> 2880270   \$469 <sup>98</sup> <b>66" Poly</b> 2880269   \$419 <sup>99</sup> <b>66" Steel</b> 2880268   \$369 <sup>99</sup>
XP 900 MY13-19 CREW XP 900 MY13-19 XP 1000 MY17 CREW XP 1000 MY17-18	2879106   <sup>\$</sup> 159 <sup>99</sup>		<b>Polaris* HD 4500 lb. Winch</b> 2881667   \$619 <sup>99</sup>	72" Steel 2880270   \$46999 66" Poly 2880269   \$41989 66" Steel 2880268   \$36999

# SELECT ACCESSORIES

#### PLOW BLADE SNOW DEFLECTOR

» 72" · 2858541 · \$64 99 » 66" · 2879866 · \$84 99

» 60" · 2871808 · \*64 99

#### **QUICK RELEASE** SKID SHOES

· Helps prevent blade wear

» PRO HD 2205071 · \$25 99

· Hardened steel for industrial strength

#### **COIL SPRING SPACER**

· Keep the front end of the vehicle up and improve ride quality when using a plow on strut or A-arm vehicles

» 2872655 · \$16 99



	STEP 1 SELECT A MOUNT	STEP 2 SELECT A FRAME	STEP 3 SELECT A LIFT METHOD	STEP 4 SELECT A BLADE
MODELS	MOUNT	FRAME	WINCHES	BLADES
570 FULL-SIZE MY16-19 CREW 570 FULL-SIZE MY16-19	2879105   \$159 <sup>99</sup>	2882927   \$469 <sup>99</sup> Replacement Shear Pin 2205527   \$799	<b>Polaris* HD 3500 lb. Winch</b> 2881669   \$469 <sup>99</sup>	<b>66" Poly</b> 2880269   \$419 <sup>99</sup> <b>66" Steel</b> 2880268   \$369 <sup>99</sup>
<b>570/500/ETX</b> MY10-19 <b>CREW 570</b> MY10-19 <b>LI-10N EV &amp; EV</b> MY15-19	2879105   <sup>\$</sup> 159 <sup>ss</sup>		Polaris* HD 3500 lb. Winch 2881669   \$46999	66" Poly 2880269   \$41989 66" Steel 2880268   \$36989

#### **WEAR BARS**

and minimize wear on

the actual blade by

• Protect your plow blade » 72" • 2204976 • **\$54** 99

» HD 72" · 2879875 · \$109 99 » HD 66" · 2879868 · \$104 99

» 60" · 2871806 · \$41 99

 Helps driver monitor plow blade position

Sold in pairs

**PLOW MARKER** 

» 2204974 · \$15 99

PLOW LINK

» 2872726 · \$30 95

OPTICS

1200 M

960 M

720 M

480 M

240 M

BRAND

TYPE

SIZE

RAW LUMENS

PN · PRTCE

# **ADVANCED**

RIGID® lights are driven by Aluminum PCB Smart Boards™.6063-T5 aircraft aluminum extruded housings and Tiger Drylac® UV protection polyester powdercoating.

#### **EXCLUSIVE OPTICS**

RIGID® lights feature impactresistant polycarbonate lenses for a 100% water/dustproof seal.

POLARIS ENGINEERED™

ADVANTAGES

#### **RIGID® LIMITED LIFETIME WARRANTY®**

to mount perfectly to your Polaris Engineered™

bumper, roof or other mounting point

If you own a RIGID® light and it breaks, we will replace or repair it for life.\*

#### RUGGED CONSTRUCTION

• TRUSTED

to not overtax

• TESTED

for maximun

Pro Armor® lights are designed to be big and beefy with an aggressive style all their own, and housed in IP67 marinegrade rated UV polyester powdercoating.

#### MASSIVELY BRIGHT

Pro Armor® builds bright lights designed for any riding experience. All that power is directed through heat dissipating aluminum for streamlined heat management.

PRO ARMOR

#### LIGHT BAR TYPES



**SR-SERIES PRO** 

Sleek, powerful, low-profile (under 2" tall). Lights extreme distances with low energy usage. Available in 10" & 32"



D-SERIES PRO

Compact to fit almost anywhere with high output and low energy usage. Available in Driving, Flood & Spot

SEE THE RIGID® LIGHTING BUYERS GUIDE AT YOUTUBE.COM/USER/POLARISORV SEARCH "RIGID"





#### **DUAL-ROW LED LIGHT BARS**

The most spread and farthest illumination downrange. Easy to mount.

Available in Cube, 10", 20" & 30"



#### **SINGLE-ROW LED LIGHT BARS**

Powerful, compact, low-profile light bars with sleek look

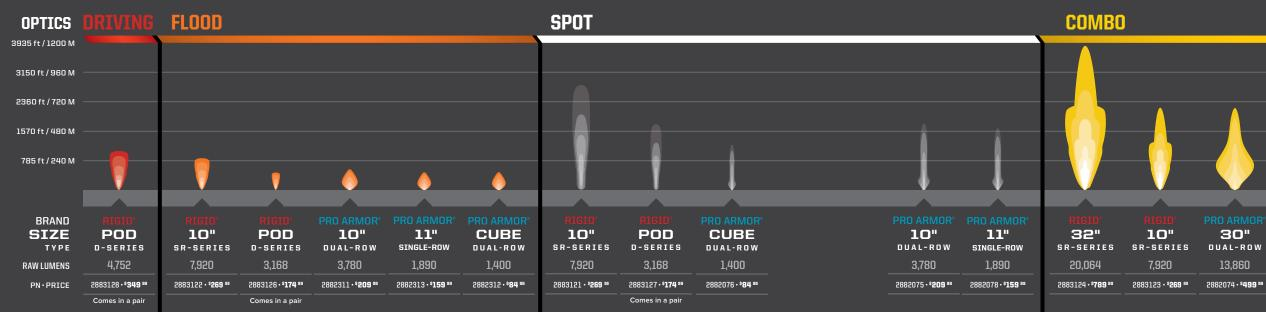
Available in 11", 33" & 40"



#### **CUBE LED LIGHTS**

Small size allows mounting in strategic locations for added lighting. Available in Flood & Spot

#### LIGHT BAR OPTIONS



SPOT (10°)

Fast

Concentrated/Long

High points

25%10°1

Medium to Fast

Inner Spot & Outer Flood

All points



Consider the Optics, Angle & how you will use your vehicle to choose the right light or set of lights.

# COMPARE LIGHTS IN

\* If RIGID® determines, in its sole discretion, that your product is defective in material or workmanship, RIGID® will honor your warranty claim. In some cases the product will replaced, depending on the specific

OPTICS

BEAM

LIGHT ANGLE

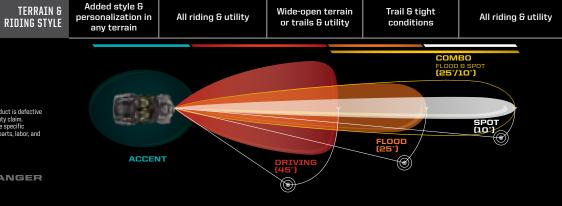
DRIVING SPEED

RECOMMENDED

**ACCENT** 

Diffused glow

Low/Wheel well



FLOOD

Medium

Wide/Shorter

Low &/or rear

Slow

Extra-wide

All points

#### ADD A HARNESS TO MOUNT YOUR LIGHTS

	LIGHT BAR SET-UPS						
MODEL	1 LIGHT IN 1 LOCATION ON 1 SWITCH	2 LIGHTS IN 2 LOCATIONS ON 1 SWITCH	2 LIGHTS IN 2 LOCATIONS ON 2 SWITCHES				
2014-2019 ALL MODELS EXCEPT XP 1000 '18-19 6 CREW XP 1000 '19	A Requires Battery Connection Cable LIGHT BAR HARNESS 2882209   \$84 99	A Requires Battery Connection Cable LIGHT BAR HARNESS 2882209   \$84 99 Y-HARNESS 2879860   \$15 99	A Requires Battery Connection Cable LIGHT BAR HARNESS (x2) 2882209   <sup>8</sup> 84 <sup>99</sup>				
XP 1000 '18-19, CREW '19	SEE PAGE 27 FOR Makes ligner WIRING CONNECTIONS						
A BATTERY CONNECTION CABLES							
3-SEAT & C	REW	2-SEAT & CREW	V				

CREW XP 1000 '17-18.

CREW DIESEL '15-18

» 3-SEAT • 2879388 • \*36 99 XP 900 '13-19, DIESEL '15-18 » CREW • 2879685 • \$54 99

» 2-SEAT • 2879990 • **\*36** \*\* 570 '15-19, 500 '17-19 » CREW • 2880929 • \$54 99

CREW 570-4 '15-19

20"

SINGLE-ROW

8.820

2883107 • \$**399** 99

40"

STNGI F-ROW

7.560

2882763 · \$499 99

#### **ACCENT LIGHTING**

33"

STNGI F-ROV

6.300

2882077 • \$399 °

#### **ACCENT LIGHTS**

- Kit includes four LEDs and all harnessing/ switching required
- Single light can be added on to the kit
- Durable off-road ready construction that is both dust- and water-resistant
- · Control hub and complete instructions included

COLOR	LIGHTING KIT	SINGLE LIGHT
RED	2880500 · \$15999	2880532 • \$3699

2880533 ·\$3699 BLUE 2880506 ·\$15999

CREW XP 1000 '17-18, XP 900 '13-19, CREW XP 900 '14-19, DIESEL '15-18, CREW DIESEL '15-18

# 

#### PRO ARMOR® DUAL-THREAT

- · Dual-compound technology and radial construction offer performance in all terrains
- Softer durometer rubber on outer edge for overall superior grip and feel
- · Harder durometer rubber in the middle for increased traction during acceleration

			TREAD DEPTH	TIRE WEIGHT	PLY RATING	SIDEWALL BELTS	LOAD RATING
14"	<b>26" × 9" R14</b> 5416340 · 169 **	FRONT	- 16mm -	27 lbs			910 lbs
14"	<b>26" × 11" R14</b> 5416341 · •179 ••	REAR		30 lbs	10	3	1,110 lbs
14"	<b>29" × 9" R14</b> 5416342 · •209 ••	FRONT		30 lbs	10	3	1,110 lbs
14"	<b>29" × 11" R14</b> 5416343 ·•219 <sup>99</sup>	REAR		35 lbs			1,320 lb:



DUAL-COMPOUND = MORE GRIP + LONGER LIFE

Firmer Durometer Rubber = Longer Life. Softer Durometer Rubber = More Grip.



**VS. ATTACK** • Tighter Tread Pattern =

Dual-Durometer Lug =

• 10-Ply Rated = Increased

Larger size offering in 28"

WHEEL SIZE



#### PRO ARMOR® ATTACK 2.0

- · Engineered for excellent hard-pack performance
- · Dual-compound technology and radial construction offer
- · Tight tread pattern for quieter ride

		TREAD DEPTH	TIRE WEIGHT	PLY RATING	SIDEWALL BELTS	LOAD RATING
28" × 10" R15 5416344 · \$209 **	FRONT/ REAR	25mm	32 lbs	10	3	1,110 lbs



# 

#### PRO ARMOR® ATTACK

- · The best all-purpose tire for all-season traction in any terrain
- Unique, full-face tread design
- · Harder durometer lugs promote extended wear, increasing tire life
- · Wider spaced lugs provide more grip in softer terrain

			TREAD DEPTH	TIRE WEIGHT	PLY RATING	SIDEWALL BELTS	LOAD RATING
14"	<b>26" * 9" R14</b> 5415613 • 144 •	FRONT		28 lbs			910 lbs
14"	26" × 11" R14	REAR	23mm	32 lbs	8	3	1,320 lb

# 3,000+

A dual-durometer design allows the tire to wear better with softer outer lugs and harder inner lugs.

Pile on the miles with Pro Armor® tires. Every tire is designed and constructed with longevity in mind, you are assured long life and performance.

#### KNOW YOUR TIRES

DIMENSIONS 28" × 9" R14

TREAD DEPTH

A lighter tire makes

PRO ARMOR 4

Polaris® 8 Pro Armor® developed a deep partnership thanks to having

similar histories and a passion for producing products that enhance vehicle performance. Each wheel & tire Pro Armor® designs and

engineers for Polaris® Off-Road Vehicles performs perfectly in the

intended environment for its intended use. Developed, tested and

TRIPLE-BELTED

produced in partnership so you can tackle the terrain ahead.

SIDEWALLS

Sidewalls can be a vulnerable area of any off-road tire. Thanks to reinforced construction in this critical area, Pro Armor® resists when others fail.

10-PLY

Pro Armor® builds the toughest tires to keep

you running when the terrain turns tough. A higher ply rating means added protection.

INNOVATION

Indicates the

TIRE: DUAL-THREAT

SIDEWALL BELTS Increase your sidewall punctures

Tires with higher handle more weight

WHEEL: BUCKLE ACCENT

66 POLARIS.COM/ProArmorRANGER

UTILITY



#### **PRO ARMOR HARVESTER®**

- · All-around work horse with tread life of 5,000 miles
- $\bullet$  Tread pattern designed to with stand anything from the farmyard to the pastures
- · With 10-ply, it can carry the load day in and day out

			TREAD DEPTH	TIRE WEIGHT	PLY RATING	SIDEWALL BELTS	LOAD RATING
14"	<b>28" × 10" R14</b> 5416347 • 209 **	FRONT/ REAR		34 lbs			1,320 lbs
14"	<b>27" × 10" R14</b> 5415965 • 189 **	FRONT/ REAR	16mm	32 lbs	10	3	1,320 lbs
12" +	<b>26" × 8" R12</b> 5416396 • 179 **	FRONT	16mm	24 lbs	10	3	855 lbs
12"	<b>26" × 10" R12</b> 5415966 • 189 **	REAR		32 lbs			1,355 lbs





#### PRO ARMOR® PRESERVE™

- $\bullet$  Turf-friendly for areas where low-impact from tire tread is needed
- · Rounded profile and special tread pattern to limit footprint

		TREAD DEPTH	TIRE WEIGHT	PLY RATING	SIDEWALL BELTS	LOAD RATING
27" × 10" R14 5416348 · 189 **	FRONT/ REAR		28 lbs			1,390 lbs
26" × 8" R12 5416403 · 9179 **	FRONT	16mm	n 24 lbs	10	3	855 lbs
26" × 10" R12 5416402 · 189 99	REAR		28 lbs			1,320 lbs





#### PRO ARMOR® XD-K

- 26" Aramid fiber-belted tire to tackle any terrain
- Unique full-face tread design
- Harder durometer lugs promotes extended wear, increasing tire life

		TREAD DEPTH	TIRE WEIGHT	PLY RATING	SIDEWALL BELTS	LOAD RATING
26" × 9" R12 5415656 · •205 **	FRONT	31.7mm	28 lbs	10	3/1 Aramid	855 lbs
<b>26" × 11" R12</b> 5415757 ⋅ \$216 **	REAR		32 lbs		Fiber Belt	1,100 lbs





FOR WORK. Pro Armor® Utility Tires are build to provide exactly what you need for your application. Need a high-mileage work horse? We've got it. Need a turf-friendly tire with low-impact? We've got those too. Looking for the most extreme puncture resistance? Check.

"We use our RANGER" every day around the farm. We put the Pro Armor HARVESTER' Tires on last fall, We love them! We have received better traction as well as a gentler and quieter ride compared to the stock tires whether around the yard or out to the fields. They are so gentle on the lawn; we don't worry about driving the kids anywhere around the farm. We've had them on for a year and can't even see wear and tear, these are the best tires for my RANGER"." - BOB S., BARRON, WISCONSIN

PRO ARMOR **HARVESTER®** UTILITY TRAIL





PRO ARMOR® XD-K UTILITY TRAIL SNOW



PICKING THE RIGHT UTILITY TIRE							
UTILITY FEATURE	HARVESTER	PRESERVE™	хр-к				
5,000 Mile Rated Long life and performance	X	X					
10-Ply Rated Higher ply ratings means added protection	X	X	X				
Low Impact Tread Easy on soil		X					
<b>Heavy Duty Tread</b> Aggressive tread pattern for all day work on farms or ranches	X		X				
Turf-Friendly Easy on grass & farm yard	X	X					
Aramid Fiber Belt 5x times stronger than steel and lighter			X				
Wide Range of Sizest For exactly how you want to use your machine	28", 27", 26"	27", 26"	26"				

# ROCK



# PRO ARMOR® CRAWLER XR

- · Wanna race? This tire grips it all, from the trail to the rocks
- · Square block profile for even surface contact
- · A tougher durometer than the XG to take on the toughest the trail has to offer

		TREAD DEPTH	TIRE WEIGHT	PLY RATING	SIDEWALL BELTS	
28" × 10" R14 5415536 · 199 °	FRONT/ REAR	16mm	32 lbs	8	3	






# PRO ARMOR® CRAWLER XG

- · Big or small, these tires crawl them all
- · A soft, sticky compound makes this tire ideal for both rock crawling and desert running
- · 8-ply, triple-belted ballistic sidewalls resist punctures

		TREAD DEPTH	TIRE WEIGHT	PLY RATING	SIDEWALL BELTS	LOAI RATIN
<b>28" × 10" R15</b> 416346 • •209 ••	FRONT/ REAR	20mm	32 lbs	8	3	1,110



# MUD

# PRO ARMOR® DAGGER

- $\boldsymbol{\cdot}$  From the trails to the pits, this tire gets you through it all
- · Deep, self-cleaning lugs and wide tire design for exceptional mud pit performance

	Rounded profile and	l full lug	pattern fo	r on-trail c	omfort		
			TREAD DEPTH	TIRE WEIGHT	PLY RATING	SIDEWALL BELTS	LOAD RATING
14"	<b>27" × 9" R14</b> 5415617 • \$219 **	FRONT	210	32 lbs		3	1,100 lbs
14"	<b>27" × 11" R14</b> 5415618 • \$229 **	REAR	318mm	40 lbs	8	3	1,170 lbs
		,					



# WHEELS







FRONT:

REAR:

ACCENT:





Offset: +4

Offset: -9

14"×7" 1522544-266 \$14499

14"×8" 1522545-266 \$15999 14"×7" 1522544-458 \$12499

14"×8" 1522545-458 \$13499

14"×7" 1522546-458

14"×8" 1522547-458



COMBAT (BEADLOCK RINGS INCLUDED)

Load Rating: 1600 lbs

MATTE BLACK: FRONT/REAR 14"×7" 1523283

FRONT/REAR 14"×7" 1523284

FRONT/REAR: Weight: 16 lbs



# AMPLIFY O

Offset: +4	
-9	
Offset: -9	

CENT:	FRONT Rear	 1522956-266 1522957-266	
TTE BLACK:	FRONT Rear	 1522956-458 1522957-458	

■ REBLR (BEADLOCK RINGS SOLD SEPARATELY)

Weiaht: 13 lbs

REAR

Load Rating: 900 lbs Weight: 14.5 lbs

Load Rating: 1300 lbs

# MATTE BLACK: FRONT RFAR

MATTEBLACK: FRONT

BUCKLE O

G SHA	CKLE O				
FRONT:	Weight: 13 l Load Rating		Offset: +4		
REAR:		g: 900 lbs bs Offset: -9	Weight: 14 lbs Load Rating: 1300 lbs		
ACCENT:	FRONT Rear		10220 .0 200		

Weight: 12.75 lbs

Weight: 13.5 lbs

FRONT

REAR

Load Rating: 900 lbs

Load Rating: 1300 lbs

# ■ SIX'R O

ACCENT:

	FRONT:	Weight: 10.5 lbs Load Rating: 90	Offset: +4	
	REAR:	Weight: 12.5 lbs Load Rating: 13	Offset: -9	
\$144 <sup>99</sup>	MATTE BLACK:	FRONT REAR	 1521507-521 1521508-521	
\$124 <sup>99</sup> \$124 <sup>99</sup>	LUSTER:	FRONT Rear	 1521507-410 1521508-410	



FRONT:

REAR:

ACCENT:



Offset: +4

Offset: +4

Offset: -9

14"×7" 1522238-458 \$21999

14"×8" 1522239-458 \$21999









# CYCLONE

FRONT/REAR: Weight: 17.1 lbs

Load Rating: 1,300 lbs				
ACCENT:	FRONT/REAR	15"×7"	1523184-266	\$13499
MATTE BLACK:	FRONT/REAR	15"×7"	1523184-458	\$11499

HEXLR (BEADLOCK RINGS SOLD SEPARATELY)

FRONT/REAR:	R: Weight: 16 lbs Offset: Load Rating: 1,300 lbs		Offset: +38	
ACCENT:	FRONT/REAR	15"×7"	1522435-458	\$239 s

# HALO (BEADLOCK RINGS INCLUDED)

FRONT/REAR:	FRONT/REAR: Weight: 17 lbs Load Rating: 1,600 lbs		Offset: +38	
ACCENT:	FRONT/REAR	14"×7"	1523282	\$22999
MATTE BLACK:	FRONT/REAR	14"×7"	1523266	\$20999

# WYDE (BEADLOCK RINGS SOLD SEPARATELY)

FRONT/REAR: Weight: 13.5 lbs

		Load Rating: 1,3UU lbs					
999	ACCENT:			1522550-266			
999	MATTE BLACK:	FRONT/REAR	15"×7"	1522550-458	\$18999		

# ☑ FLARE

FRONT/REAR:	Weight: 17.8 lbs Load Rating: 1,3		Offset: +4	
ACCENT:	FRONT/REAR	15"×7"	1523102-266	\$134 <sup>5</sup>

MATTE BLACK: FRONT/REAR 15" × 7" 1523102-458 \$11499

# LUG NUTS O LUG NUTS REQUIRED

# SEE PAGE 72



















# WHEEL & TIRE SETS

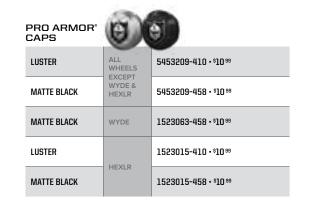
<b>1</b>		UTILITY					ROCK/I	RACE	
14"		HARVESTER 28" 5,000 Miles		HARVESTER 27" 5,000 Miles		PRESERVE™ 27" 5,000 Miles		CRAWLER XR 28" 3,000 Miles	350
AMPLIFY Accent	0	<b>2883225</b> \$1,449 <sup>99</sup>		<b>2882388</b> \$1,339 99		<b>2883208</b> \$1,339 99		<b>2882394</b> \$1,339 99	
AMPLIFY Matte Black	0	<b>2883226</b> \$1,339 99		<b>2882389</b> \$1,239 99		<b>2883209</b> \$1,239 99		<b>2882395</b> \$1,239 99	
BUCKLE Accent	0	<b>2883220</b> \$1,449 <sup>99</sup>		<b>2882383</b> \$1,339 <sup>99</sup>		<b>2883203</b> \$1,339 <sup>99</sup>		<b>2881343</b> \$1,339 99	
BUCKLE Matte Black	0	<b>2883221</b> \$1,339 99		<b>2882384</b> \$1,239 99		<b>2883204</b> \$1,239 99		<b>2881344</b> \$1,239 99	
COMBAT Accent BEADLOCKS PRE-MOUNTED								<b>2883213</b> \$1,649 99	
COMBAT Matte Black BEADLOCKS PRE-MOUNTED								<b>2883212</b> \$1,549 99	
REBLR Matte Black BEADLOCKS SOLD SEPARATELY	0							<b>2881386</b> \$1,549 99	
SHACKLE Accent	0	<b>2883222</b> \$1,449 99		<b>2882385</b> \$1,339 99		<b>2883205</b> \$1,339 99		<b>2881355</b> \$1,339 99	
SHACKLE Matte Black	0	<b>2883223</b> \$1,339 <sup>99</sup>		<b>2882386</b> \$1,239 <sup>99</sup>		<b>2883206</b> \$1,239 <sup>99</sup>		<b>2881356</b> \$1,239 99	
SIXR Luster	0							<b>2881371</b> \$1,339 99	
SIXR Matte Black	0	<b>2883224</b> \$1,339 <sup>99</sup>		<b>2882387</b> \$1,239 <sup>99</sup>		<b>2883207</b> \$1,239 <sup>99</sup>		<b>2881372</b> \$1,239 99	

# BACKCOUNTRY/TRAIL

DUAL-THREAT 29" 3,000 Miles	DUAL-THREAT 26" 3,000 Miles	ATTACK 26" 3,000 Miles
<b>2883146</b> \$1,449 99	<b>2883138</b> \$1,289 <sup>99</sup>	<b>2882390</b> \$1,239 <sup>99</sup>
<b>2883147</b> \$1,339 99	<b>2883139</b> \$1,189 <sup>99</sup>	<b>2882391</b> \$1,139 <sup>99</sup>
2883148 \$1,449 99	<b>2883140</b> \$1,289 <sup>99</sup>	<b>2881335</b> \$1,239 <sup>99</sup>
<b>2883149</b> \$1,339 99	<b>2883141</b> \$1,189 99	<b>2881336</b> \$1,139 99
2883219 \$1,759 <sup>99</sup>	<b>2883217</b> \$1,599 <sup>99</sup>	
<b>2883218</b> \$1,649 <sup>99</sup>	<b>2883216</b> \$1,499 <sup>99</sup>	
		<b>2881381</b> \$1,289 <sup>99</sup>
<b>2883150</b> \$1,449 99	<b>2883142</b> \$1,289 <sup>99</sup>	<b>2881347</b> \$1,239 <sup>99</sup>
2883151 \$1,339 99	<b>2883143</b> \$1,189 <sup>99</sup>	<b>2881348</b> \$1,139 <sup>99</sup>
		<b>2881359</b> \$1,239 <sup>99</sup>
2883152 \$1,339 99	<b>2883144</b> \$1,189 <sup>99</sup>	<b>2881360</b> \$1,139 99

# REPLACEMENT CAPS

POLARIS' CAPS					
LUSTER	ALL WHEELS EXCEPT	1521509-410 • \$10 99			
MATTE BLACK	WYDE & HEXLR	1521509-521 • \$10 99			
LUSTER	LIEVID	1522243-410 • \$20 99			
MATTE BLACK	HEXLR	1522243-458 • \$20 <sup>99</sup>			



CYCLONE Accent

# **TRAIL**

ATTACK 2.0 28" 3,000 Miles

\$1,399 99

\$1,289 <sup>99</sup>

CYCLONE Matte Black 2883159 \$1,289 <sup>99</sup>

FLARE Accent 2883158 \$1.39999 FLARE Matte Black 2883157

2883162 BEADLOCKS PRE-MOUNTED \$1,699 <sup>99</sup>

HALO Matte Black 2883161 \$1.599 99

**HEXLR** Matte Black 2883154 BEADLOCKS SOLD SEPARATELY

2883156 WYDE Accent \$1.399 99

WYDE Matte Black 2883155 \$1,289 99

# ROCK/RACE

CRAWLER XG 3,000 Miles

\$1,399 99 2883187

\$1,289 99 2883186

2883185 \$1,289 99

2883190 \$1,699 99 2883189

\$1,599 99 2883182 \$1,599 99

2883184 \$1,399 99

2883183 \$1,289 99

# LUG NUTS

12MM X 1.5 SPLINED LUG NUTS 16 LUG NUTS 2879332 • \$36 99 4 LUG NUTS ALL POLARIS RANGER®
3-SEAT & CREW MODELS 2879331 • \$12 99 WITHOUT WRENCH 2204966 • \$8 99 LUG WRENCH

3/8" - 24 HEX LUG NUTS

570 FULL-SIZE '16-19, CREW 570 FULL-SIZE '16-16 HEX LUG NUTS 19, 570 '15-19, CREW 570-4 '15-19, 500 '17-19, EV '15-19, EV LI-ION '16-18

2877409 • \$30 99

2876754 • \$1299

INDIVIDUAL WHEELS & TIRES COMPLETE SETS AS LISTED

VISIT Polaris.com/ProArmorRANGER TO BUILD YOUR CUSTOM SET Exclusively at Polaris® Authorized Dealers or Polaris.com/ProArmorRANGER



# **2** EASY STEPS **1)** CHOOSE YOUR MOUNT

# PROSPECTOR PRO TRACK SYSTEM

hub geometry that minimizes feedback and

 Flexible lug design for the performance by lifting up in deep snow as opposed to

 Lightweight design with slight weight reduction ove steering effort and provides

# PROSPECTOR PRO TRACK MOUNTS

mounting hardware in place

» 2882783 • **\$499** 99 XP 1000 '18-19, CREW XP 1000 '19

» 2879621 • **\$499** • • XP 1000 '17, CREW XP 1000

» 2880071 • **499** 99

# **PROSPECTOR** PRO® TRACK

» 2883313 • **4,999** 99

XP 1000 '18-19, CREW XP 1000 '18-19, XP 900 '18-19, CREW XP 900 '18-19 DOES NOT FIT HIGHLIFTER MODELS

XP 900 / 900 (NON-EPS) '13-19, 570 (NON-EPS) '14-19, CREW 570-4 (NON-EPS) '14-19, 500 '17-19

» 2880758 • \$**4,999** 99

XP 1000 '17, CREW XP 1000 '17, XP 900 EPS '16-17, CREW XP 900 EPS '16-17, DIESEL '14-18, CREW DIESEL '16-18, 570 (EPS) '14-19, CREW 570-4 (EPS) '14-19

**TIRE SEALANT** 

» 32 OZ. • 2830484 • \$20 99

» 1 GALLON • 2830485 • \$72 99

» 5 GALLON • 2830486 • \$298 99

» 5 GALLON PUMP • 2830487 • \$133 99

**COLBY VALVE SHORT ULTIMATE VALVE -**2 PACK NINE

» 2883292 · \$36 99



**COLBY VALVE EMERGENCY** VALVE - 2 PACK // IV/

» 2883293 · \*36 99



**COLBY VALVE BOX** COMBO ///

- Includes 8 Ultimate & 8 Emergency Valves
- » 2883294 · \$579 99



# POLARIS NORTHSTAR® COOLER ACCESSORIES



# **WIRE BASKET**

- » 105 OUART 2883648 \$41 99 NAW
- » 60 QUART 2882185 \$30 99
- » 30 QUART 2882438 \$25 99



# **DIVIDERS**

- » 105 QUART 2883468 \* 30 \*\* // = 1/1 // // COMES WITH ONE DIVIDER
- » 60 QUART 2882184 \$**41** 99
- COMES WITH TWO DIVIDERS » 30 0UART • 2882186 • **20** 9 COMES WITH ONE DIVIDER

Divider doubles as a cutting board











# SEAT CUSHION

- » 60 QUART 2882179 \$84 99
- » 30 QUART 2882507 **64** 99

# **COOLER WHEELS**

» 60 QUART • 2882180 • \$94 99

# BOTTLE OPENER

ALL COOLERS



\* P#LARIS



# 105 QUART

**60 QUART** 

» GRAPHTTF • 2883425 • \$309 99

KEEPIT

POLARIS NORTHSTAR® COOLERS can survive just about anything -

from extreme heat to a nasty tumble off a vehicle. So when we say ice

will stay cold for hours on end and anything inside will stay locked up

30 QUART

» DESERT • 2881315 • \$239 95

» GRAPHITE • 2883424 • **\$239** 99

20 QUART SOFTSIDE

" » GRAPHITE • 2883968 • \$189 ° » GRAPHITE • 2883390 • \$159 °

# **30, 60 & 105** QUART FEATURES

tight, we mean it.

POLARIS NORTHSTAR® COOLER

















# TUMBLERS

- » 30 0Z · 2883394 · \$25 95
- » 20 0Z · 2883393 · \$20 95





» 2882187 • **41** 99 ALL COOLERS, RANGER® AND POLARIS GENERAL® CARGO BOXES



1.5" X 15' 5,500 LB RATCHET STRAP

- Heavy duty webbing
- 5500 lh Maximum Load / 1.833 Lb. Working Load
- » 2884031 **41** 99



# 2" X 20' 10,000 LB RATCHET STRAP

- 10 000 I b. Maximum Load / 3.300 Lb. Working Load
- Floating D-Rings
- » 2884032 **30** 9

IDEAL FOR BOWS, CROSSBOWS AND UNCASED LONG GUNS

RHINO GRIP° PRO BY KOLPIN®

» 2884107 · \$79 99 ALL RANGER® MODELS (EXCEPT 150)

RATCHETING RHINO GRIP' BY KOLPIN'

» 2881575 • **\*64** 99

ALL RANGER® MODELS (EXCEPT 150)

# RHINO GRIP® XL DOUBLE BY KOLPIN® » 2884108 • **69** 99 ALL RANGER® MODELS (EXCEPT 150)

# LOCK & RIDE

RHINO GRIP® XL BY KOLPIN®

» 2881574 • \$44 99

ALL RANGER® MODELS (EXCEPT 150)

# RHINO GRIP® PRO RUBBER STRAPS BY KOLPIN

» 2884109 · **97** 99

RHINO GRIP® PRO



» 2881621 · \$4 99

RHINO GRIP® XL

Browning® and Mathews® for helping to deliver a successful and safe off-road experience when out in the field.







# KOLPIN STRONGHOLD® SYSTEM

Polaris" is proud to partner with Kolpin" Outdoors, an industry leader in off-road accessories and the premier name in gun boots and mounts. If you need to secure a firearm, ice fishing rods, an ice auger or a pop-up blind while riding, simply attach the auto-latch mount and choose your case.

IDEAL FOR SCOPED RIFLES, SHOTGUNS AND LONG-BARRELED PISTOLS

» SINGLE BOOT MOUNT •

2884106 • **59** 99



GUN BOOT® XL - TRANSPORT GUN BOOT® L - IMPACT PISTOL BOOT

• 52" L x 3¾" W x 10½" H

» 2882430 • **99** 99

(2883970 or 2884106)

» 2882426 • **\$59** 99 (2883970 or 288<u>4106)</u>

• 15½" L X 2½" W x 8¼" H

» 2882429 · \$**49** 99 (2883970 or 2884106) ICE AUGER / POP-UP BLIND BOOT

» 2882427 • \$79 99

(2883970 or 2884106)

ICE ROD BOOT

» 2882428 • \$99 99 (2883970 or 2884106)

THANKS TO OUR PARTNERS. We would like to thank our partners



POLARIS.COM/ShopRANGER

LOCK & RIDE AUTO-LATCH MOUNT

· Precision angle adjustable for a custom fit

» DOUBLE BOOT MOUNT •

2883970 • \$199 99

· Provides a quick and secure attachment point

XP 1000 '17-19, CREW XP 1000 '17-19, XP 900 '13-19, CREW XP 900 '14-19, DIESEL '15-18. CREW DIESEL '15-18. 570 FULL-SIZE '16-19.

 $Browning ``is a registered \ trademark \ of \ Browning. \ Mathews ``is a registered \ trademark \ of \ Mathews \ Archery \ Inc.$ 





Ouick-release barrel

scope-equipped rifles

Easily removable

Accommodates

straps

# IN-CAB GUN MOUNT

- Gives you instant gun
  access in the field
- Mounts securely to the floor and adjusts up to 45° forward
- Robust, molded gun butt holder at base
- » 2883263 \$159 99 XP 1000 '18-19. CREW XP 1000 '19
- » 2881537 **\$159** 99

CREW XP 1000 '17-18, XP 900 '13-19, CREW XP 900 '14-19, DIESEL '15-18, CREW DIESEL '15-18,



# LOCK & RIDE GUN RACK 6

- Adjustable to store guns at an angle or vertical (shown at angle)
- Holds 6 rifles or shotguns securely with soft rubber v-grips
- Stock is secured in place with a soft molded rubber inlay along the bottom of the rack
- Rack can be adjusted into 3 positions based on firearm height
- » 2882159 **\*399** \*\*

XP 1000 '17-19, CREW XP 1000 '17-19, XP 900 '13-19, CREW XP 900 '14-19, DIESEL '15-18, CREW DIESEL '15-18, 570 FULL-SIZE '16-19, CREW 570 FULL-SIZE '16-19



# POLARIS<sup>®</sup> PURSUIT<sup>®</sup> CAMO SXS FIELD COVER

- Full-coverage camo print cover hides your side-byside while in the field
- Lightweight material protects your RANGER\* from inclement weather
- » 2882160 **\$124** 99

ALL 3-SEAT & 2-SEAT RANGER® MODELS





# LOCK & RIDE DOG KENNEL

- Drain holes in the bottom
- ullet Rubber feet seamlessly fit in the indentations of the  $\emph{RANGER}^*$  Gear Vault for a secure fit
- Use the Lock & Ride" QuickStrap to secure to the cargo bed
- · Lightweight with a molded handle in the top for easy carrying
- » 2882354 · \$259 99

ALL RANGER® MODELS (EXCEPT 150)

# RANGER® GEAR VAULT

- Designed for a perfect fit in the cargo bed for the Full-Size RANGER\*, can also be used in other trucks
- Water-resistant design, with two easy-to-pull handles with locking middle handle and two adjustable dividers to meet your hauling needs
- Integrated top depressions allow for an exact fit for the Lock & Ride" Dog Kennel, Polaris Northstar' Coolers (30 & 60 qt.), 5-gallon buckets and more
- » 2882353 · \$669 99

XP 1000 '17-19, CREW XP 1000 '17-19, XP 900 '13-19, CREW XP 900 '14-19, DIESEL '15-18, CREW DIESEL '15-18, 570 FULL-SIZE '16-19, CREW 570 FULL-SIZE '16-19







# **OUTER SHELL**

Provides outstanding wind & light blocking capabilities

# **INNER LINING**

The full thermal quilted inner shell provides higher lofting while locking in heat & virtually eliminating condensation



LIGHTWEIGHT Oversized square tube aluminum frame with anodized receiver tubes and ultra-glide operation





"The full-thermal Otter" Ice House from Polaris" sets up in minutes, is spacious enough for two anglers to fish in comfort and stows quickly on the back of your Ranger. It is the premium shelter solution for ice anglers that rely on their Polaris RANGER® for mobility out on the ice."

- James Holst, InDepth Outdoors













# **FEATURES**

- · Fits 1-2 people
- 26.5 square feet
- · Set up dimensions: 67" L x 59 ½" W x 78 ½" H

WARRANTY

**T**YR

- · Cover included
- · 2 top sealable vents
- · Front entry door with dual coil zippers
- 2 sewn-in TPU crack resistant windows
- · Insulated corners for complete coverage • Interior draft skirt w/ extra-long perimeter







RANGER COMPATIBLE MODELS

















- .125" clear poly carbonate
- · Mounts with 4 simple p-clamps
- » 2883288 · \$159 99



# **HALF-WINDSHIELD - POLY**

• 13" tall

HIT THE TRAILS

- · .125" clear poly carbonate
- · Mounts with 4 simple p-clamps
- » 2883298 **104** 99







# **SPORT ROOF - POLY**

- Shields you from rain, snow, sun
- Easy install
- » BLACK 2883289 \$209 99











# FRONT & REAR **BRUSHGUARD - SET**

- · Includes front & rear bumper
- · Durable, E-coated steel construction
- » BLACK 2883287 \$104 99







# RANGER 570/500/EV MAKE IT YOURS.

POWER, COMFORT AND LEGENDARY RANGER® CAPABILITY combine to haul more. tow more and do more when you need it the most. Whether it's on your property, on the hunt, on the trail or at the work site, a mid-size RANGER® equipped with Polaris Engineered Accessories™ takes on all tasks.

View this RANGER® & make it your own POLARIS.COM/RANGERranch570 RANGER CREW® 570-4 EPS



# RANGER 570 / 500 / EV BUILD THE RIGHT TOOL FOR THE JOB.

# **CAB COMFORT WITH THE RANGER** \* CAB SYSTEM

Pg 84
Pg 86
Pg 87
Pg 85
Pg 90

# MAKE WORK EASIER WITH THE RIGHT TOOLS FOR THE JOB

□ Polaris® Winches	Pg 54
☐ Rigid® & Pro Armor® Lighting	Pg 64
☐ Kolpin® & Polaris® Hunting Acces.	.Pg 76
☐ Cargo Bed Storage Options	Pg 48
☐ GLACIER® Plow Systems	Pg 58
Pro Armor® Wheels & Tires	Pa 66

# THE RIGHT STUFF TO MAINTAIN YOUR RANGER®

UII & Lubricants	Pg 94
☐ Maintenance Parts	Pg 96

# **EVERYTHING YOU NEED TO GEAR UP FOR THE RIDE**

☐ Helmets & Apparel Pa 108



BUILD YOUR OWN RANGER."

POLARIS.COM/RANGER

# POLARIS ENGINEERED™ ADVANTAGES



# PREMIUM FEATURES

Automotive-like finish, solid latches, storage and more.

# QUIETER AT IDLE

LAALAALAA Other Doors

# SOUND DAMPENING **DOOR LINERS**

Select doors come standard with sound-absorbing liners to help



# UNPRECEDENTED **VENTILATION OPTIONS**

Choose from multiple window options -including hinged and zip-down windows. This allows you to find the perfect amount of ventilation and temperature



# REVOLUTIONARY **INSTALLATION**

Adding or removing your doors is as simple as dropping them in and pulling them off. Easy, convenient, and takes only seconds to remove the restraint rubber strap.

# OVERHEAD

RANGER 570 / 500 / EV

POLARIS ENGINEERED™

**ADVANTAGES** 

**SEALED COVERAGE** 

Just as roof shingles overlap for

over other cab components to

**KEEP MOISTURE MOVING** Keep precipitation moving with integrated roof water channels

that direct water away from the

cab, even when you're stationary.

the elements, delivering the

best fit and seal.

seamless coverage, roofs extend

add even more protection against

# PROTECTION

TO SHIELD AGAINST DRIVING RAIN OR THE BLISTERING SUN. a roof is the first must-have of the Polaris Engineered Accessories™ line-up. Choose from poly or steel and know that you are protected from the elements with a seamless integrated roof.

Lightweight, durable and impact-resistant. A poly roof can take the abuse of a tight trail and still protect.



# SPORT ROOF - POLY TOPSELLER

- Provides shade, superior overhead protection
- Tough injection-molded design resists distortion
- » 2-SEAT POLARIS® PURSUIT® CAMO 2883237 \$619 99
  - » 2-SEAT BLACK 2883236 \$329 89 570 15-19, 500 17-19, EV 15-19,
  - » CREW BLACK 2883238 \$539 99

# **POLY DOORS**

**HINGED WINDOW** 

· A premium, door offering hinged window for customizable ventilation in the cab.

COMPLETE YOUR

# ZIP WINDOW

· Lightweight, durable protection with adjustable zipper ventilation and see-through

**CANVAS DOORS** 



Hinged Window -Poly Doors -Polaris" Pursuit" Camo 2880636 | \$2,889 99 Hinged Window -Poly Doors -2882247 | \$2,099 99






For the ultimate in strength and protection.

# **HD ROOF - STEEL**

- · Stout 12-gauge steel construction
- and corrosion resistance
- · Interior fabric liner provides sound reduction
- » 2-SEAT · 2879954 · \*619 \*9

570 '15-19, 500 '17-19, EV '15-19, EV LI-ION '16-18





Zip Window Doors - Rear -Canvas - Black 2879964 | \$949 99

- · Powdercoated finish for scratch

84 POLARIS.COM/ShopRANGER

REVOLUTIONARY **INSTALLATION** 

removed without tools.

Lock & Ride® roofs install directly into mounting points in the cab frame, and are easily installed or


Every Lock & Ride® windshield utilizes a unique clamp that secures your windshield with the perfect amount of hold for rough trail conditions, yet still allows for easy, tool-less removal.

# ULTIMATE CLARITY WITH GLASS

RANGER 570 / 500 / EV

# FOR THE ULTIMATE IN SCRATCH RESISTANCE AND CLARITY,

nothing beats glass. It has the most optical clarity of any windshield material, and cuts the wind and harsh elements. Couple a rear panel with your windshield to reduce the dust swirl for a clean ride.



# **GLASS WINDSHIELDS**



# **TIP-OUT WINDSHIELD - GLASS**

- Made of strong, optical-grade laminate safety glass
- · Provides optimal visibility and the best protection from wind, inclement weather and off-road hazards
- Minimal perimeter framework for a low profile and full visibility
- · Tip-out feature lets riders adjust the windshield to an open position that allows riders to enjoy airflow in the cab
- » 2881784 · **\$1,029** 99

570 '15-19, CREW 570-4 '15-19, 500 '17-19, EV '15-19, EV LI-ION '16-18



# LOCK & RIDE FULL WINDSHIELD - GLASS

- Provides the highest level of scratch resistance
- » 2881783 · \$619 99

570 '15-19, CREW 570-4 '15-19, 500 '17-19, EV '15-19, EV LI-ION '18

ADD ALL-WEATHER VISTBILITY WINDSHIELD WIPER & WASHER SYSTEM P. 90

# **REAR PANEL**



# **REDUCE IN-CAB DUST SWIRL BY ADDING A REAR PANEL**

With a windshield and roof installed, turbulent air develops behind the cab. Add a rear panel to reduce dust intrusion from this swirl.



# LOCK & RIDE REAR PANEL - GLASS

- · Durable, tempered laminate glass provides a high level of scratch resistance
- » 2879965 · \$309 99

570 '15-19, CREW 570-4 '15-19, 500 '17-19, EV '15-19, EV LI-ION '16-18



# **MULTI-FUNCTION FEATURES**

Venting options are useful for controlling airflow into the cab. This allows you to regulate the temperature inside. A low-profile exterior framework on the windshields gives an unobstructed field of vision.



# INSTALLATION

# DURABLE


RANGER 570 / 500 / EV

POLY PROTECTION

LIGHT AND FLEXIBLE, poly is impact-resistant, providing long-term value and protection. Whether you choose hard coat or general poly, you can hit the trail or job site with confidence, protection, and durability



# **POLY WINDSHIELDS**



# **FLIP-DOWN WINDSHIELD** - HARD COAT POLY

- 2 venting options: fully sealed or flip-down/remove
- 570 '15-19, CREW 570-4 '15-19, 500 '17-19, EV '15-19, EV I I-ION '16-18



# LOCK & RIDE VENTED WINDSHIELD -HARD COAT POLY

- Frameless design for maximum visibility
- · Added vents for airflow on a hot day or defrosting on a cold day
- » 2883342 **519** 99

570 '15-19, CREW 570-4 '15-19, 500 '17-19, EV '15-19, EV LI-ION '16-18



# LOCK & RIDE FULL WINDSHIELD -HARD COAT POLY

- Durable, optical-grade, .236"-thick polycarbonate offers outstanding rider protection & visibility
- Windshield has minimal perimeter framework for full visibility
- » 2883319 **469** ••

POLY

» 2883320 · \$189 9

570 '15-19, CREW 570-4 '15-19, 500 '17-19, EV '15-19, EV LI-ION '16-18

**REAR PANELS** 



# REDUCE IN-CAB DUST SWIRL BY ADDING A REAR PANEL

With a windshield & roof installed, turbulent air develops behind the cab. Add a rear panel to reduce dust intrusion from this swirl.



# LOCK & RIDE REAR PANEL - POLY TOPSELLER

- · Strong, .236" thick polycarbonate provides outstanding impact and scratch
- » 2879812 · \$259 99

570 '15-19, CREW 570-4 '15-19, 500 '17-19, EV '15-19, EV LI-ION '16-18



# LOCK & RIDE FULL WINDSHIELD -POLY

- · Durable, optical-grade, .236" thick polycarbonate offers outstanding rider protection & visibility
- · Windshield has minimal perimeter framework for full visibility

570 '15-19, CREW 570-4 '15-19, 500 '17-19, EV '15-19,

# Half windshield offers protection from rain, sleet, spray, & off-road hazards

570 '15-19, CREW 570-4 '15-19, 500 '17-19, EV '15-19, EV LI-ION '16-18

LOCK & RIDE HALF WINDSHIELD -

· Strong, durable polycarbonate half windshield delivers

a combination of protection & airflow into the cab



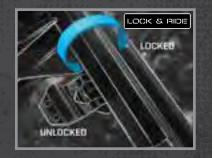
moisture and dust from entering

POLARIS ENGINEERED™ ADVANTAGES



**VENTING OPTIONS** 

Venting options are useful for controlling airflow into the cab. This allows you to regulate the temperature inside.



# REVOLUTIONARY INSTALLATION

Every Lock & Ride® windshield utilizes a unique clamp that secures your windshield with the perfect amount of hold for rough trail conditions, yet still allows for easy, tool-less removal.

# CONVENIENCE **FEATURES**

# **CAB SEAL SYSTEM**

» 2 SEAT · 2880508 · \$119 99

570 '15-19, 500 '17-19, EV '15-19, EV LI-ION '16-18

(INCLUDED WITH PREMIUM DOORS)

# **EPS SYSTEM (ELECTRIC POWER STEERING)**

- Enjoy smooth, easy, precise, responsive automotive-quality power steering
- EPS provides a light steering feel in all situations, including low-speed maneuvering through challenging
- » 2879970 · \$1,339 99

570 '15-19, CREW 570-4 '15-19

# HORN

» 2879273 · \$64 99

570 '15-19, CREW 570-4 '15-19, 500 '17-19, EV '15-19, EV LI-ION '16-18

# **AUXILIARY BATTERY KIT**

- · Recommended to use up to two
- » 2880555 \$309 99

EV '15-19, EV LI-ION '16-18

# **REMOTE GARAGE DOOR OPENER BY HOMELINK®**

» 2882082 · \$159 99

570 '15-19, CREW 570-4 '15-19, 500 '17-19, EV '15-19, EV LI-ION '16-18

# **REVERSE WARNING ALERT**

» 2880631 · \$79 99

570 '15-19, CREW 570-4 '15-19, 500 '17-19, EV '15-19, EV LI-ION '16-18

# **SPEEDKEY**®

» 2879988 · \$309 99

570 '15-19, CREW 570-4 '15-19, 500 '17-19

# **EV QUICK CHARGING** SYSTEM

» 2880556 · \$619 99

EV '15-19, EV LI-ION '16-18



# PROTECT INVESTMENT

with durable, rugged Polaris® bumpers and guards. Engineered for heavy-duty use, these items are your best line of defense against unexpected encounters, and will keep you

# THE BEST WAY TO PROTECT your RANGER® is going strong even when on the toughest job.

# FIELD TESTED INTERIOR

ADD SUPERIOR ALL-WEATHER FUNCTIONALITY and comfort to your RANGER' with premium Polaris Engineered Accessories<sup>™</sup>. Keep warm on the coldest of days with a heater kit and improve visibility with a Windshield Wiper and Washer System or Large Rear View Mirror.



# 8-VENT HEATER &

» 2879967 · \$829 99

570 '15-19. CREW 570-4 '15-19. 500 '17-19

# **DEFROST SYSTEM**

⚠ Requires Battery Connection Cable

# WINDSHIELD WIPER & WASHER SYSTEM

- Use with Full Glass Windshield 2881783 only
- » 2879968 · \$519 99

570 '15-19, CREW 570-4 '15-19, 500 '17-19, EV '15-19.

A Requires Battery Connection Cable



# **LARGE REAR VIEW** MIRROR TOP SELLER

» 2879969 • \$64 99

570 '15-19, CREW 570-4 '15-19, 500 '17-19, EV '15-19, EV LI-ION '16-18



# STANDARD **BRUSHGUARDS**

PERFECT FOR: INCREASED PROTECTION AROUND LIGHTING AND FENDERS





» FRONT • 2879973 • \$259 99 » REAR • 2879972 • \$209 99 570 '15-19, CREW 570-4 '15-19, 500 '17-19, EV '15-19, EV LI-ION '16-18



# **ROCK GUARDS WITH STEP**

- Durable, stamped plate steel construction
- · Provides additional protection for side of vehicle
- · Integrated boot scraper helps keep interior clean
- » 2 SEAT · 2879974 · \$159 99

570 '15-19, 500 '17-19, EV '15-19, EV LI-ION '16-18

LOCK & RIDE® STORAGE BOX

# NEW

570 '15-19, CREW 570-4 '15-19, 500 '17-19, EV '15-19, EV LI-ION '16-18

 Rugged roto-molded construction locks for security and is water-resistant · Low-profile design retains additional hauling capacity on top of vault Sliding drawer features foam padding and adjustable dividers • Fits perfectly in the bed of your RANGER\*, pickup box or full-size SUV



# LOCK & RIDE TOOL RACK

LOCK & RIDE STORAGE BOX

- Attach on the inside or outside of the cargo bed
- » 2881533 · \$209 99

570 '15-19, CREW 570-4 '15-19, 500 '17-19, EV '11-19, EV LI-ION '16-18

## **CARGO BED MAT**

- · Non-slip surface to better secure loads
- · Protect the cargo bed from scratches and scuffs
- · Lifts out & is easy to clean
- ${\boldsymbol{\cdot}}$  Can be cut to access factory tie-down cleats
- » 2881485 · \$104 99

570 '15-19, CREW 570-4 '15-19, 500 '17-19, EV '15-19, EV LI-ION '16-18





# 2" X 20' 10,000 LB RATCHET STRAP

» 2884032 · \$30 99



# LOCK & RIDE

**EXCLUSIVE AND AVAILABLE ON ALL POLARIS®** VEHICLES. LOCK & RIDE® ACCESSORIES LET YOU OUICKLY CHANGE FROM ONE TASK TO ANOTHER WITH HUNDREDS OF OPTIONS.

WITH THE FLIP OF A LEVER, LOCK & RIDE" PLUNGERS USE OUTWARD PRESSURE TO EXPAND FOR A SECURE FIT.







# CARGO MAX SYSTEM

# TIP-DOWN HEADACHE RACK

- Tip-down feature converts from rear cab protection to
- · Designed to accept multiple accessories, including coolers, storage boxes and more
- » 2879976 \$349 99

570 '15-19, CREW 570-4 '15-19, 500 '17-19, EV '15-19, EV LI-ION '16-18

## **CARGOMAX SYSTEM**

- · Comes standard with a support bar that ties the two sides together for a sturdy cargo hold
- · Adjustable utility hooks provide more options for hanging tools, cords or gear
- Two sides and a support bar included
- » 2882177 · \$519 99

570 '15-19, CREW 570-4 '15-19, 500 '17-19, EV '15-19, EV LI-ION '16-18

# FIRE **EXTINGUISHER** HOLDER

- Quick-release strap allows for easy access
- » 2882158 · **\*84** 99 570 '15-19, CREW 570-4 '15-19, 500 '17-19, EV '15-19, EV LI-ION '16-18

# **UNDER SEAT**

» 2880046 • \$104 99 500 '17-19. EV '15-19.

STORAGE BOX

570 '15-19, CREW 570-4 '15-19,

NEW 1.5" X 15' 5.500 LB RATCHET STRAP

RIDE & REPAIR

» 2881207 · \$104 99

• The most versatile Lock & Ride" accessory - add as many as you need to secure your cargo with bungee cords or straps

ALL RANGER MODELS

**ESSENTIALS KIT** 

- Heavy duty webbing
- 2 Pack

Distance in

LOCK & RIDE BED EXTENDER/DIVIDER

• Installs in any location in the box to secure any cargo

Use it to extend or divide the cargo box

570 '15-19, CREW 570-4 '15-19, 500 '17-19, EV '15-19,

LOCK & RIDE CHAINSAW MOUNT

570 '15-19, CREW 570-4 '15-19, 500 '17-19, EV '11-19,

» 2879977 · \$259 99

» 2879354 · \$134 99

LOCK & RIDE D-RINGS

ALL RANGER® CARGO BOXES

LOCK & RIDE QUICKSTRAP

• The Quickest and Most Secure

Way to Mount Polaris\* Accessories

ALL COOLERS, RANGER® CARGO BOXES

» 2881545 · \$30 99

· Sold as a pair » 2882187 · \$41 99

EV LI-ION '16-18

» 2884031 · \$41 99



# SPECIFIC NEEDS, SPECIFIC OILS

Polaris® invests millions in engine development, and part of that investment is making sure its lubricants-critical to engine performance—are the right formula for your specific engine. The amount of testing data and engineering resources used in developing Polaris® lubricants would overwhelm an aftermarket company. Therefore, the aftermarket must produce an oil to an industry-wide standard that must account for a variety of operating parameters.

PS-4 is designed specifically for Polaris® 4-cycle engines and has high film strength and wear protection under extreme loads and temperatures. Exclusive anti-wear additives protect engine parts with extra rust and corrosion protection.



# **FULL-SYNTHETIC OIL**

PS-4 is optimal for ambient operating temperatures of -40° F to 100° F

- » 1 OT. 2876244
- » 1 GAL. 2876245
- » 16 GAL. 2876247



# **PS-4 EXTREME-DUTY FULL-SYNTHETIC OIL**

PS-4 Extreme Duty is optimal for ambient operating temperatures of

- » 1 OT. 2878920
- » 1 GAL. 2878919
- » 16 GAL. 2879003



Everything needed to change your oil! The correct filter & amount of oil for your vehicle



PS-4 EXTREME DUTY

OIL CHANG KIT (OIL & FILTER)	ΙΞ	(	OIL CHANGE KIT (OIL 8 FILTER)
PART NUMBER	VEHIC	LE FITMENT	PART NUMBER
2202166	RANGER°/RZR° TWIN 600, TV	2879004	
2879323	RANGER®, POLA 900/	RIS GENERAL®, RZR® 1000, RS1	2879324
2877473	SPORTSMA	RTSMAN° 300-500, N°/SCRAMBLER° 850/1000	2878924
2881696	RZF	R° TURBO	2881697



# **MAINTENANCE KIT**

This convenient kit includes everything you need, in the correct fluid volumes, to properly maintain your drive train, and keep your vehicle in top

- · Includes: 1.5 qt.s AGL, 1 qt. Angle Drive Fluid, 1 pint Demand Drive Fluid, 1-3 oz. tube of All-
- » 2880425



# 15W40 SUMMER **DIESEL ENGINE OIL**

» 1 OT. • 2882515

# 5W40 ALL-SEASON **DIESEL ENGINE OIL**

- » 1 QT. 2879832
- » 1 GAL. 2881083

# PROVEN PROTECTION

Powersports grade, full-synthetic base oils and proprietary additive systems outperform leading automotive and aftermarket engine oils in 75 hour severe duty engine testing.

PS-4 vs. AUTO OIL

60% MORE ROD END BEARING **WEAR PROTECTION** WITH PS-4





**#** 40% LESS CYLINDER WEAR

# 30% LESS GRAFAL WEAR

\*The purpose of the grafal coating is primarily to decrease friction and protect the piston from wear.



# PS-4 RACE PROVEN **PERFORMANCE**

"The Baja 1000 is probably the toughest race in the world! In the brutal Baja desert there are so many things that can ruin your race it is great to know that Polaris Engineered™ Lubricants will never let us down.

We trust in the Polaris® products like the PS-4 motor oil to protect our machines vitals, they are a critical part of a winning formula."

BILL SCHUELER CREW CHIEF JAGGED X

Once a leak occurs, the

tire sealant rushes out

of the tire and quickly

creates a permanent

The plug maintains

the tire so you can

continue your ride.

the pressure of

solid plug.

» 2830527 · \$14 99

» CV REPAIR KIT

2830528 · \$25 99

» TRAIL BOOT ONLY

ATV

# MAINTENANCE

# FLUIDS



Maximum protection for your 4-cycle engine. Exclusive anti-wea additives protect your engine and extend the life of engine components.

Change every 100 hours. 3 months or 500 miles.



# **AGL**

Extreme pressure additives protect jears, drive chain, and bearings from scoring and wear. Unlike typical gear case oils, AGL's unique scosity range allows instant flow and film protection in extreme cold or high heat environments.

Change every 100 hours. 12 months or 1000 miles.

- » 1 QT. 2878068
- » 1 GAL. 2878069
- » 2.5 GAL. 2878070
- » 55 GAL. 2879594



A heavy-duty lubricant formulated with molybdenum disulfide to accept the high shock applications of Polaris" ATV shaft drive universal joints

Add every 50 hours, 3 months or 500 miles

- » 3 OZ. 2871515
- » 14 OZ. 2871551



# **DEMAND DRIVE FLUID**

Provides positive 4WD engagement in extreme cold or high heat conditions. Unique friction additives protect internal components under heavy loads and promote positive engagement

hange every 100 hours or yearly.

- » 1 OT. 2877922
- » 2.5 GAL. 2877923





» 16 OZ. AEROSOL 2872348

ALL-SEASON **GREASE TUBE** 

» 3 OZ. • 2871322 » 14 07. • 2871423

» 1 QT. • 2876160 » 2.5 GAL. • 2872276 SPORTSMAN' RANGER", RZR" ANGLE DRIVE GEAR CASE

ANGLE DRIVE

FLUTD



## CARBON CLEAN

Prevents ethanol corrosion, stabilizes fuel, and cleans fuel injectors, piston ring lands, intake systems, and Helps maintain peak HP and improves fuel economy.

» 12 OZ. • 2881413



## ADVANCED FUEL TREATMENT

Prevents ethanol corrosion and stabilizes fuel for up to 2 years. protects against gum and varnish for easy starting.

- » 12 OZ. 2881416
- » 2.5 GAL. 2881417

 Attaches to 1- or 2.5-gallon Bottle for easy, no-drip

2870465 · \$7 95

# **DOT 4 BRAKE FLUID**

A high-quality brake fluid designed for use in Polaris" hydraulic brakes. Superior high-temp characteristics plus anti-corrosive additives extend the life of brake system components and provide consistent, positive braking.

Change every 200 hours, 2000 miles or every 2

» 12 OZ. • 2872189

# ANTI-FREEZE

Organic acid technologies to prevent corrosion on metal and maximize cooling system

Change every 60 months

- » 1 OT. 2880514
- » 1 GAL. 2880513
- » 55 GAL. 2880512

# standard tires, and 3/4" on heavy ply tires · Helps maintain air pressure for the life of

**PREMIUM TIRE SEALANT** 

· Instantly seals and repairs rim, bead

leaks, and punctures up to 1/4" on

· Helps seal the tire bead against the wheel

TIRE

SEALANT

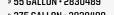
**HOW IT WORKS** 

Tire sealant remains liquefied

develops in the tire or wheel.

inside vour tire until a leak

- · 100% water soluble for easy cleanup
- » 32 07. 2830484 \$20 99 » 1 GALLON • 2830485 • \$72 99
- » 5 GALLON 2830486 \$298 99
- » 5 GALLON PUMP 2830487 \$133 99
- » 55 GALLON 2830489



· Creates permanent repair

Will not rust, corrode, or pit wheels

· Easily installed through existing tire valve

Remains fluid and effective in

stem with valve core removed

» 275 GALLON • 2830488

# **24 X 7 COVERAGE |** BE PREPARED FOR ANYTHING

# NOTHING CAN STOP YOU. COVERAGE WHEN YOU NEED IT.

FIX ON THE GO | TEMPORARY COVERAGE

# CV BOOT REPAIR KIT\*

· A quick trail side fix to increase trail time

Remove wheel and axle nut

- · The flexible and durable boot material expands over a cone tool for CV boot repairs, without disassembling CV axles.
- · Universal fit works as a temporary fix for most powersports axles.
- · All components fit inside the cone, and a cover is provided for compact durable storage.
- · Easily fits in a cargo box, attached to the roll cage, in the glovebox, or many other storage locations.



Items shown are contained inside cone

for outer boot instructions.

**HOW TO INSTALL** 

Remove old boot & clean joint

## UTV CV BOOT REPAIR KIT

- · Kit includes the following items:
- (1) Expandable XL CV Boot
- (1) Reusable Cone Tool
- (2) CV Boot Clamps
- (1) Tube of Silicone Lube • (1) Grease Packet
- [1] Cone Cover
- 2830529 \$14 9 » 2830526 · \$29 99

SEE HOW THE CV BOOT REPAIR KIT WORKS AT POLARIS.COM/MAINTENANCE-VIDEOS



# **LUBRICANT ACCESSORIES**



PREMIUM GAS

SHOCK OIL

» 1 OT. • 2870995

» 2.5 GAL. • 2872279

FOX® REBUILDABLE

# **GREASE GUN KIT**

10WT GAS

SHOCK OTL

» 1 OT. • 2874124

WALKER EVANS®

REBUILDABLE SHOCKS

» 2871312 • **39** 99 FITS 2871322 ALL-SEASON AND 2871322 U-JOINT



# **2D BATTERY-OPERATED** SIPHON PUMP

- Liquid transfer pumps 5-6
- Use with gas, water, oil, and other non-corrosive liquids
- » 2830513 · \$16 99



# FLEX SPOUT

 Convenient easy pour flex spout fits all Polaris quart, gallon, and 2.5 gallon bottles

2871285 • \$3 49

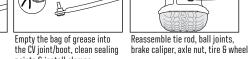


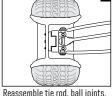
# **PUMP**

Refer to your owner's manual for further instructions and torque specifications \*Designed for temporary CV boot repair. Purchase the OEM CV Boot for a permanent repair.



cone tool. Slide boot over cone tool, large end first. See package points & install clamps





Remove brake caliper, hub, tie

rod, & upper & lower ball joints

BATTERY & LIFTS

# **AIR FILTERS**

Critical to engine performance and reliability. A clogged air filter can restrict air flow to the engine leading to reduced engine performance. Dirt and debris ingestion can damage the engine leading to reduced engine life or catastrophic failure. Polaris recommends changing the vehicle's air filter at the specified intervals outlined in the owner's manual, which may be shorter if your vehicle is subject to severe conditions.

# **BRAKE PADS**

Check your brakes if you are close to the recommended service interval, hear grinding when applying the brakes, your vehicle is taking longer to stop or if you have to apply more pressure to your pedal to engage the brakes. Check the brake discs for signs of cracks, excessive corrosion

If the brake pads are contaminated with oils or grease (petroleum products), brake pads have to be

Discs need to be cleaned with brake cleaner or alcohol based cleaner only

# **DRIVE BELTS**

Polaris Engineered® belts deliver unmatched performance for your off-road vehicle. Developed and tested on all our engines for all environments and conditions. Check your belt for delamination, hou glassing and glazing.

engineered specifically by Polaris.

# **OIL FILTERS**

Change oil filters with every oil change to provide the best protection for your engine. Superior engine protection keeps your engine operating at peak performance. Be sure to follow the suggested service intervals for oil/oil filter changes.

# **BATTERIES**

Never leave a battery unattended during the storage season. To ensure your battery maintains its level of charge when unused for extended periods of time or during freezing weather, the battery should be connected to a BatteryMINDer\*. Be sure to check for corrosion from the terminals to the ends of the cables.

# **MAINTENANCE**

# **BREAK-IN PERIOD**

The break-in period for your new RANGER® is the first 25 hours of operation, or the time it takes to use the first two tanks of fuel. No single action on your part is as important as a proper break-in period. Careful treatment of a new engine will result in more efficient performance and longer life for the engine. Perform the listed procedures carefully.

NOTICE: Excessive heat build-up during the first three hours of operation will damage close-fitted engine parts. Do not operate at full throttle or high speeds for extended periods during the first three hours of use.

SEE OUR LATEST MAINTENANCE TIPS AT POLARIS.COM/MAINTENANCE-VIDEOS



# MAINTENANCE SCHEDULE

25 HRS/250 MI

# **BREAK-IN MAINTENANCE**

ENGINE OIL: CHANGE

GENERAL LUBRICATION: ALL FITTINGS, PIVOTS, CABLES, ETC.

> **AIR FILTER:** INSPECT & CLEAN REPLACE AS NEEDED

EXHAUST SYSTEM: INSPECT & CLEAN

INSPECT FOR LEAKAGE OR CARBON BUILD UP AT JOINTS INSPECT & CLEAN SCREEN TYPE SPARK ARRESTOR 50 HRS/500 MI

# **MONTHS**

**EXHAUST SYSTEM:** INSPECT & CLEAN INSPECT FOR LEAKAGE OR CARBON BUILD UP AT JOINTS

FOR THE LIFE OF YOUR RIDE

INSPECT & CLEAN SCREEN TYPE SPARK ARRESTOR

GENERAL LUBRICATION: ALL FITTINGS, PIVOTS. CABLES, ETC.

> DRIVE BELT: **INSPECT & ADJUST** REPLACE AS NEEDED

# **MONTHS**

ENGINE OIL: CHANGE

100 HRS/1000 MI

DRIVE BELT: INSPECT & ADJUST REPLACE AS NEEDED

> **TRANSMISSION** FLUID: CHANGE

INSPECT & CLEAN SCREEN TYPE SPARK ARRESTOR

**EXHAUST SYSTEM:** INSPECT & CLEAN INSPECT FOR LEAKAGE OR CARBON BUILD UP AT JOINTS MONTHS

ENGINE OIL: CHANGE

150 HRS/1500 MI

**BATTERY:** TEST, CLEAN, & CHECK FLUID LEVEL

REPLACE AS NEEDED

DRIVE BELT: INSPECT & ADJUST REPLACE AS NEEDED

TIRES:
INSPECT CONDITION & PRESSURE

**EXHAUST SYSTEM: INSPECT & CLEAN** INSPECT FOR LEAKAGE OR CARBON BUILD UP AT JOINTS INSPECT & CLEAN SCREEN TYPE SPARK ARRESTOR MONTHS

200 HRS/2000 MI

**ENGINE OIL:** CHANGE

**BRAKE PADS** & FLUID: INSPECT & CLEAN REPLACE AS NEEDED

> SPARK PLUGS: INSPECT REPLACE AS NEEDED

**EXHAUST SYSTEM: INSPECT & CLEAN** INSPECT FOR LEAKAGE OR CARBON BUILD UP AT JOINTS

INSPECT & CLEAN SCREEN TYPE SPARK ARRESTOR

MONTHS

350 HRS/3500 MI

ENGINE OIL: CHANGE

**BATTERY:** TEST, CLEAN, & CHECK FLUID LEVEL REPLACE AS NEEDED

DRIVE BELT: **INSPECT & ADJUST** REPLACE AS NEEDED

GENERAL LUBRICATION: ALL FITTINGS, PIVOTS. CABLES, ETC.

**EXHAUST SYSTEM: INSPECT & CLEAN** INSPECT FOR LEAKAGE OR CARBON BUILD UP AT JOINTS INSPECT & CLEAN SCREEN
TYPE SPARK ARRESTOR 500 HRS/5000 MI **MONTHS** 

> **ENGINE OIL:** CHANGE

AIR FILTER: INSPECT, CLEAN REPLACE AS NEEDED

**COOLANT:** CHECK LEVEL **REPLACE EVERY 2 YEARS** 

**GEARCASES:** CHECK OIL LEVEL

**EXHAUST SYSTEM:** INSPECT & CLEAN INSPECT FOR LEAKAGE OR CARBON BUILD UP AT JOINTS INSPECT & CLEAN SCREEN TYPE SPARK ARRESTOR **CHECK YOUR** OWNER'S MANUAL FOR ADDITIONAL RECOMMENDED SERVICE ITEMS AND VEHICLE-**SPECIFIC TIMING** 

# SERVICE PARTS

Polaris Engineered™ service parts deliver unmatched performance and fit for your off-road vehicle.

All service parts are developed and tested for your vehicle. Half shafts, bushings, bearings, decals, side panels, electrical components, and clutching components are the same parts that are manufactured on the factory lines for each specific vehicle. This ensures it doesn't merely fit your vehicle – it outperforms your expectations!

SHOP FOR SERVICE PARTS ONLINE OR VISIT YOUR POLARIS® DEALER.

# CHECK OUT OUR **PARTS FINDER ON POLARIS.COM** FOR EASY PARTS LOOK-UP, PARTS IDENTIFICATION, VIEWS OF ASSEMBLIES & MORE!



# STEP 1

Visit Polaris.com/RANGER
Click "Parts & Service" tab
Click "Service Parts"



# STEP 2


Enter **vehicle year/model** or shop by **part number** 





# STEP 3

Clearly see what parts are required and **order** 





POLARIS® FLEX JUMPSTARTER

- · 12,000 mAh capacity. Two 5V/2.1A USB outputs, 200-lumen flashlight, and a digital battery life monitor. Includes storage case, smart jumper cables, car charger, wall charger, and user guide.
- 1-year limited warranty.
- Jumpstart any engine up to 6.4L. The Polaris® Flex Jumpstarter is small enough to be stored in your glovebox and holds its charge so you can count on
- » 2830495 · \$119 99

# **POWERFUL, PORTABLE, DURABLE.**

# WHICH GENERATOR FITS YOUR NEEDS?

Add up the running watts of everything you might power at

Portable, quiet power great for remote locations. Tested to be

tough, these generators are an excellent addition to any trip.



PULARIS PUWER
GENERATORS

Pick the device with the highest running watts and add its starting watts to the previous total.



Select a generator with a slightly higher wattage.

	Startup Wattage	Running Wattage
55" LCD TV	0	150
CROCK POT	0	200
RADIO	0	50-200
LAPTOP	0	200-250
625W MICROWAVE	0	625
FRIDGE OR FREEZER	700	700
COFFEE MAKER	1300	800
SUMP PUMP: 1/3 HP	1300	800
BLENDER	1000	1000
ELECTRIC GRIDDLE	0	1500
7 1/4" CIRCULAR SAW	1700	1400
AIR CONDITIONER	1500	1500

# **POLARIS POWER® INVERTER GENERATORS**



# P1000i

1000 WATT PORTABLE / QUIET

- Dual handles and only 36.4 lbs.
- Connect two units together for even more output
- Quieter than casual conversation (54db @ 25%)
- Up to 10 hours on 1 tank of gas
- » P13GDGANA \$549 99



# P2000i

2000 WATT VERSATILE / LIGHTWEIGHT

- Dual handles and only 53.3 lbs.
- Connect two units together for even more output
- · Quieter than casual conversation (54db @ 25%)
- Up to 10 hours on 1 tank of gas
- » P13GDGBNA \$**799** 99



# P3000iE

3000 WATT ROBUST / ELECTRIC START

- · Locking 360 degree pivoting wheels
- · Easy electric start for
- · Ouieter than casual conversation (56db @ 25%)
- Up to 21.5 hours on 3.5 gallons
- » P13GDGCNA \$1,599 99

# **GENERATOR ACCESSORIES**



## POLARIS POWER® **COLD WEATHER KIT**

- Ensure smooth running of your Polaris® Generator in sub-zero temperatures
- Prevents ice blockage in the crankcase breather tube, which may lead to operational issues including
- · Installation required, no need to disconnect for
- Exclusively designed for use with Polaris" P1000i & P2000i inverter generators
- » 2881433 **99** 99



# POLARIS POWER® CABLE KIT

- · Use a parallel cable kit to easily connect two Polaris Power generators together to increase the total power available to a load
- » 3410281 · \$149 9



## POLARIS POWER® TIE-DOWN LEADS

- Secure your Polaris Power® Generator by inserting the Lock & Ride" Tie Down Leads into the handle and running a strap across to tie down the generator
- Secures Lock & Ride® accepting gear
- Safely provides a point for 1" wide tie-down strap
- » 2880959 \$12 99



# POLARIS POWER® GENERATOR OIL

- · Corrosion inhibitors protect against rust and oxidation during long-term storage
- » 1 QUART 2879383



# POLARIS POWER® GENERATOR STORAGE COVERS

- · Keep your generator looking like new with a strong, durable cover that is resistant to mold, mildew, tears, and abrasions
- » 1000 WATT COVER 2686441
- » 2000 WATT COVER 2686442
- » 3000 WATT COVER 2686443



# **ENSURE YOUR** RIDE IS READY **WHEN YOU ARE!**

- · Add years of capacity, power and range to new and older batteries, regardless of type or brand
- Never over or under charged in any temperature
- · Leave your vehicle connected for months and return to fully charged and conditioned batteries
- · Recover older-weak batteries that would normally need to be replaced
- · Charge and maintain extra-backup batteries as well as those in your vehicle
- · Automatic turn-on, sleeps while keeping your batteries at full-charge
- · Easy Push-Button selector to change battery type or time







1					
	BatteryMINDer" 2012 AGM 2 AMP	BatteryMINDer" 1510 1.5 AMP	BatteryMINDer <sup>®</sup> 1.5 AMP CONVERTIBLE		
PRICE	\$ <b>99</b> 95	\$ <b>64</b> <sup>95</sup>	\$ <b>74</b> <sup>99</sup>		
PART NUMBER	2830438	2830404	2830511		
VOLTAGE	12	12	12		
CHARGING CURRENT	2AMP	1.5AMP	1.5AMP		
OVERCHARGE PROTECTION	Yes	Yes	Yes		
BATTERIES MAINTAINED AT ONE TIME	6	4	4		
WARRANTY	5 Years	10 Years	5 Years		
BATTERY COMPATIBILITY	12 Volt Sealed AGM Lead-Acid	12 Volt flooded (filler cap) and sealed maintenance free batteries	12 Volt flooded (filler cap) and sealed maintenance free batteries		
COMES WITH	• Non-fused battery clip cord set with Quick Connector	Ambient temperature sensor (installed)     12ft. power cord     Battery clip cord set with Quick Connector     Optional Permanent Mounting Tab	Auto-Temp compensation sensor (installed)     Optional permanent mounting brackets & screws     Battery clips (fully-insulated, aircraft grade, 15A replaceable fuse)     Ring terminal assembly with 15A replaceable fuse		
KEY FEATURES	Designed for high performance specialty AGM sealed batteries	Easy to use, economical	Convertible on-vehicle or bench top use		



# **POLARIS® VEHICLE LIFT**

- Get fast, easy access to the underside of
- · Manual and pneumatic operation available
- · Raises vehicle up to 32" to make repairs
- » 1200 LBS 2830424 \$699 88

## LIFT ATTACHMENTS

- Add the appropriate attachment to use your lift for all your off-road vehicles
- » ATV/POLARIS ACE\* 2830427 \$169 99
- » SNOWMOBILE 2830426 \$169 99

# BATTERY MAINTENANCE TIPS

Extend your battery life with a BatteryMINDer® and these tips.

- 1. Store batteries in a cool, dry location.
- 2. Check that the battery connections are tight. Cables should not be able to be rotated or shifted by hand.
- 3. If your battery has a drain tube, make sure it is free of clogs.
- 4. Clean your battery use a soft brush to scrub the top of the battery. Use baking soda to remove grease.
- 5. Connect a BatteryMINDer® after using your vehicle even if the vehicle is in regular use.

# **POLARIS® X3 CREEPER**

- Three positions: flat, 45-degree angle or seated work stool
- Helps you perform any repair with ease
- Stay dry and warm away from cold, wet cement floors
- · Easily stores away when not in use
- » BLACK 2830429 \$149 99

# **BatteryMINDer® ACCESSORIES**



BattervMINDer® VPP-12:12/24 VOLT VEHICLE POWER PLUG

- · Allows easy connection to vehicle's battery through lighter or 12/24V power port
- » 2830518 · **\$10** · •



BattervMINDer® 12' EXTENSION

- Made with heavy-duty 16 gauge black zip cord featuring automotive SAE bullet with replaceable 15 amp fuse
  - » 2830410 · \$12 99



# BattervMINDer® MULTI-BATTERY SPLITTER

- A simple, safe, and affordable. way to connect two batteries simultaneously for easy
- · Includes a set of ring
- » 2830409 **\$24** 99



BatteryMINDer® RING TERMINAL KIT

- Features 24-inch long 18-gauge wire • Plug has standard 5/16" negative
- and 3/8" positive terminals · Replaceable 15 amp in-line fuse for
- · SAE quick connector and cap

» 2830437 • \$9 99



BatteryMINDer® EZ CONNECT

- · Allows for quick and easy connecting and disconnecting of your BatteryMINDer\*
- Includes a set of ring
- » 2830411 · \$34 99

# POLARIS® MAGNETIC PARTS TRAY

**SHOP ACCESSORIES** 

» SILVER • 2830432 • \$12 99



POLARIS® 33" TELESCOPIC MAGNET

» BLACK • 2830435 • \$4 99



POLARIS® 12" HI-TORQUE RATCHETING DRIVER

» BLACK / BLUE • 2830434 • \$19 99



POLARIS® LED POCKET FLASHLIGHT

» BLACK • 2830436 • \$24 95

104 POLARIS.COM/ShopRANGER

105

· 2 Pack

» 2883296 • 1.5" x 15' • \$79 99

# Keeps tension on tie-down

# 1.5" 3000 lb breaking strength

# » 2883295 • 1.5" x 7' • \$69 99

# **BRING IT EVERYWHERE**

# TRAILERING



# RAMP PRO BY CALIBER®

- Designed for ATVs and UTVs up to 50" wide
- · Integrated grip glides for ultimate traction
- · Folding sides for easy transportation



## ALUMINUM ARCHED LOADING RAMPS

- » 76" × 12" 2,000 lb 2875384 \$219 99
- » 88" × 12" 3,000 lb 2875386



# TRI-FOLD RAMPS

- · Ramp folds up for transport
- · Capacity for up to 1,500 lb (680.7 kg)
- · Safety straps included
- » 72" × 51" · 2875385 · \$239 99 » 82" × 51" · 2875860 · \$279 99



**FOLDING ALUMINUM** 

· Ramp folds up for transport

· Capacity up to 3,000 lb (1360.8 kg)

» 88" × 12" • 2875387 • **\*289** 99

**ARCHED RAMPS** 

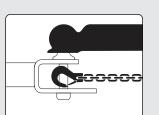
· Safety straps included

# HITCHES.

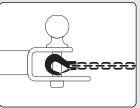
# 3:1 HITCHES

» 52" × 90" • 2883005 • \$399 99

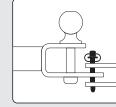
**VERSATILE 3 IN 1 FUNCTIONALITY** 



**BALL** 



HOOK



PIN

2" HITCH

BALL MOUNT

» 2" RECEIVER TONGUE

» FRONT HITCH RECEIVER

2" X 20' 10.000 LB

10,000 Lb. Maximum Load

/ 3,300 Lb. Working Load

RATCHET STRAP

Heavy duty webbing

· Floating D-Rings

» 2884032 · \$30 95

• Double J-Hooks

2875320 • \$41 99

2878846 · \$124 99



· Ball, pin and hook design

powder coated finish · Removable ball

TRAILER BALL

» 2" BALL • 2877603 • \$12 99

34" SHANK

HD <sup>5</sup>/<sub>8</sub>" pin and clip





- HITCH WITH 2" BALL
- » 2" x 2" RECEIVER 2830522 · \$39 9
- » 1 1/4" x 1 1/4" RECEIVER 2830523 · \$39 8





- · Designed to work with 3:1 Hitch





1.5" X 15' 5.500 LB

RATCHET STRAP

5,500 Lb. Maximum Load

/ 1,833 Lb. Working Load

» 2884031 · \$41 99

• 2 Pack



- 1 %" replacement ball for hitch
- » 2830524 **9** 95

# **STRAPS**

# **NEW**



- · Heavy duty webbing • 18,000 Lb. Breaking Strength
  - / 9,000 Lb. Max. Vehicle Weight • Built in strap wrap - easy storage
  - · Loops sewn in to webbing
  - 1 Strapbag
  - » 2884033 · **54** 99

# **COVERS**

TRAILERING COVERS » 2880632 · 570/500/EV · \$309 99

2-SEAT & CREW

- 570 '15-19, 500 '17-19, EV '15-19, EV LI-ION '16-18 » 2880633 · 570 CREW · \$419 99
- CREW 570-4 '15-19



- 3-SEAT & CREW TRAILERING COVERS » 2883419 • XP 1000 • \$309 99
  - XP 1000 '18-19 » 2879407-067 • XP 900/DIESEL • \$309 99
  - XP 900 '13-19. DIESEL '15-18 » 2883840 · CREW XP 1000/900/DIESEL · \$309 99
  - CREW XP 1000 '17-19, CREW XP 900 '14-19, CREW DIESEL '15-18

# · Inhibits the adhesion of dirt, mud, and snow, making cleaning your vehicle faster and easier » 16 OZ. AEROSOL • 2830208 • \$9 99

# CLEAN I

· Foaming, highlyconcentrated wash easily removes the most stubborn and intense dire

PRE-TREAT

» 32 OZ. • 2830203 • \$10 99

## XP WASH® XP SPRAY WASH

MUD SHIELD® PRE-TREATMENT

- Effortless biodegradable high-performance wash ideal for removing dirt, oils and carbon-simply spray
  - on, spray off and go.

# **ALL-PURPOSE CLEANER**

**NEVER RUST SPRAY®** 

» 16 OZ. AEROSOL • 2830209 • \$10 99

lubricating metal surfaces.

Synthetic formula highly resistant to water

protects against rust and corrosion while

- Professional grade, non-streak, foam formula cuts through grease, dirt and film leaving an invisible. dirt-resistant barrier for
- » 32 OZ. 2830202 \$12 99

**CLEAN YOUR VEHICLE** 

 Heavy-duty foam non-streak formula cuts through grease, dirt, dried bugs and film leaving a crystal clear dirt-resistant barrier for

**CLEANER** 

long-lasting results. » 16 OZ. • 2830205 • \$9 99 » 16 OZ. • 2830443 • \$4 99

# SHINE

# **POLARIS** POLISH

- · Easy protection and shine-spray on, wipe off, and go. For ideal use on painted and plastic surfaces. Contains carnauba wax.
- » 12 OZ. 2830207 \$7 99

# TOWELS |

- » 200 CT WITH DISPENSER
- 2830402 \$22 99 » 200 CT REFILL • 2830403 • \$15 99 » 64 CT REFILL • 2830440 • \$4 99

# **SCRUBBER WIPES** » 90 CT • 2830441 • \$19 99

# INSTANT SHINE & DETAILER

- Spray and wipe formula-cleans, polishes, and protects plastic and painted surfaces.
- » 16 OZ. 2830204 \$8 99

# **CLEAN YOUR SHOP**

# **POLARIS® SHOP TOWELS**

# **POLARIS® HEAVY-DUTY**

# **& DEGREASER**

# » 1 GAL.•2830418•**•19** •• » 5 GAL. • 2830420 • **\*79** <sup>99</sup>

**HD CLEANER** 

**PROFESSIONAL** 

**GRADE CLEANERS** 

VEHICLE I

VEHICLE & EQUIPMENT WASH

» 1 GAL. • 2830417 • \$**16** 99

» 5 GAL. • 2830422 • **\$59** 99

SHOP

ALL-PURPOSE CLEANER PLUS

» 1 GAL. • 2830414 • **\*16** \*\*

» 5 GAL. • 2830416 • **\*59** 99



# SOFTSHELL JACKET

- · Lined with 280 grams of fleece for warmth
- Removable hood
- Armpit zips for venting
- » S-3XL \$129 99



» WOMEN'S

THROWS AT YOU

2869921 · CORAL 2869920 · BLACK



**WARM** 

# **FIND YOUR PERFECT HELMET!**

RIDE SAFE - OUR HELMETS ARE DOT/ECE CERTIFIED



## 509° ALTITUDE **CARBON HELMET**

- Durable, ultra lightweight, Carbon Fiber
- Full carbon fiber shell
- 1100 grams
- » S-4XL \$399 99 2867814 · MATTE BLACK 2867815 • GLOSS BLACK



# 509° ALTITUDE HELMET

- Stylish, Lightweight with 509 Fit
- Thermoplastic poly alloy out shell
- 1260 grams

» S-4XL • \$229 99

2868539 · LIME 2867820 · BLUE 2867818 · ORANGE 2867819 • RED 2867817 • GRAY

# TENACITY HELMET

- · All the style and protection in our
- · Injection molded plastic
- 1450 grams
- » XS-3XL \$109 99

2868624 • PINK GLOSS 2868620 · BLACK/GRAY

2868623 • RED GLOSS 2868622 • BLUE GLOSS 2868621 • LIME GLOSS

# **PROTECT YOUR HANDS**

# OFF-ROAD RIDING GLOVES

· As seen in images at left

» S-3XL • **\$24** 99

2867937 • PINK 2867933 · GRAY 2868712 • BLUE/LIME 2867936 • RED 2867935 • ORANGE 2867934 · BLUE

2868619 • BLACK MATTE

# BE PREPARED FOR ANYTHING NATURE

coolcore







108 POLARIS.COM/ShopRANGER

COOLING SHIRTS

100% Poly, chemical-free patented fabric from CoolCore\*

Moisture wicking to keep you dry and co

868753 • GRAY

\*COOL

» S-3XL • \$44 99

111









MEN'S TECH MESH BEANIE

» **\$19** 99 • ONE SIZE BLACK • 2868650

RETRO CLOCK » 2868662 • **\$29** 99



**CAMO WATER** BOTTLE

» 2867962 · \$19 99

CAMO CAN KOOZIE

» 2867963 • **\$5** 99

CAMO COFFEE TRAVEL MUG

STEERING

» 2867961 • \$24 99

CAMO BOTTLE OPENER NOT SHOWN WHEEL COVER

» 2867965 • \$9 99

CAMO BOTTLE KOOZIE

» 2867964 • \$9 99



MEN'S RETRO TRUCKER CAP

» **\$24** 99 • ONE SIZE RED • 2869540

MEN'S LONG SLEEVE RETRO TEE

» \$39 99 · S-3XL GRAY • 2868571 WOMEN'S BASEBALL 3/4 SLEEVE TEE

MEN'S LONG SLEEVE TECH 1/4 ZIP

» \$34 99 · S-3XL WHITE/GRAY • 2869563



MEN'S POLARIS® RANGER CAP

» **\$24** 99 • GRAY

MEN'S POLARIS® RANGER TEE

HEATHER ASH GRAY • 2869580 HEATHER OLIVE • 2869581







S/M • 2869604 L/XL • 2869605 110 POLARIS.COM/ShopRANGER



These guys and gals know a thing or two about outfitting for what they do. They've done the leg work to build these up for you, all you have to do is visit the web address to view their machine. then you can customize it even further.

# SCOTT SMITH



"I test the limits of every High Lifter RANGER® that's made at the High Lifter Proving Grounds powered by Polaris". Believe me, they pass the MUD Pit tests and in style with all the extras like Audio and Coolers so you can stay out all day."

- Scott Smith


View this RANGER® & make it your own POLARIS.COM/RANGERmud

RANGER XP® 1000 EPS RANGER CREW® XP 1000 EPS High Lifter Edition

# THE LAKOSKY'S

"We rely on Polaris RANGER"...nothing's more powerful or more capable. We customize our RANGER® to help us find trophies in any terrain."

- Lee & Tiffany



POLARIS.COM/RANGERcrush RANGER XP® 1000 EPS

View this RANGER® & make it your own

**BUILD YOUR ULTIMATE** 

RANGER

VISIT RANGER.POLARIS.COM TO SEE **ALL YOUR OPTIONS & ACCESSORIES** 

Do the packages shown to the left not fill your specific need?

No problem. Visit our website and build exactly what you want.

See what a door looks like. Try on

different wheels. MAKE IT YOURS.





ADD THE ACCESSORIES YOU WANT AND SEE YOUR NEW MACHINE FROM ANY ANGLE.

POLARIS RANGER



"As a Professional Rodeo Cowboy I depend on my Polaris RANGER® nearly every day of my life. I customize my RANGER° to efficiently handle my ranching tasks comfortably regardless of the weather. Not to mention it's a lot of fun on the trails on my days off."

- Tyler Durfey

# BUILD YOUR **POLARIS RANGER**®







# **VISIT POLARIS.COM/RANGER**

TO SEE ALL YOUR OPTIONS & ACCESSORIES ON YOUR NEW MACHINE FROM EVERY ANGLE!







